## Welfare Restructuring, Work & Poverty

Policy Implications from Oregon

Authors: Joan Acker, Sandra Morgen, and Lisa Gonzales with Jill Weigt, Kate Barry and Terri Heath

Center for the Study of Women in Society

University of Oregon

#### **About the Series: Policy Matters**

This series considers issues of public policy affecting women and their families and communities. While our emphasis is on Oregon and the Pacific Northwest, the issues we address often affect women across regions, national borders, and racial, ethnic, and class lines. The goal of the series is to gather, analyze, and interpret information that will be valuable to the pubic, researchers, and those involved in the development of policies designed to create a brighter future for our communities.

This report was published by the Center for the Study of Women in Society, University of Oregon. Copyright 2002.

Writer: Debra Gwartney Copy Editor: Cheri Brooks

Designer and Graphic Artist: Christine Beneda

Price: \$10.00

## About the Center for the Study of Women in Society

The Center for the Study of Women in Society (CSWS) is a multidisciplinary research center founded at the University of Oregon in 1973. CSWS generates, supports, and disseminates research on gender and all aspects of women's lives. Currently, CSWS supports three major research initiatives: Women in the Northwest; the Feminist Humanities Project; and the Research Program on Women's Health. In addition, CSWS provides highly competitive research grants to UO faculty members and graduate students and supports ten research interest groups.

Center for the Study of Women in Society 1201 University of Oregon Eugene, Oregon 97403-1201 (541) 346-5015 csws@oregon.uoregon.edu http://csws.uoregon.edu/

## Welfare Restructuring, Work & Poverty

Policy Implications from Oregon

**Policy Matters Paper #2** 

Joan Acker, Sandra Morgen, and Lisa Gonzales with Jill Weigt, Kate Barry, and Terri Heath

Welfare Research Team

Center for the Study of Women in Society

University of Oregon

May 2002

## **Series: Policy Matters**

A Publication of the Center for the Study of Women in Society University of Oregon, Eugene, Oregon

## **Policy Matters Paper #2**

Welfare Restructuring, Work & Poverty: Policy Implications from Oregon

By Joan Acker, Sandra Morgen, and Lisa Gonzales

© Copyright 2002 by the University of Oregon. Eugene, Oregon.

All rights reserved. Printed in the United States.

Center for the Study of Women in Society 1201 University of Oregon Eugene, Oregon 97403-1201 (541) 346-5015 csws@oregon.uoregon.edu http://csws.uoregon.edu/

## Contents

Ack	knowledgements
List	t of Figures
Exe	cutive Summary
Intr	oduction: Are the New Welfare Policies Working?
Sec	etion I — A Study of Former Welfare Recipients in Oregon
	What did we study?
	Whom did we study?
	Who are the TANF-diverted?
	TANF Leavers vs. Food Stamp Leavers
Sed	etion II — The Struggle for Self-sufficiency
	Are former welfare recipients working?
	What kind of wages are former recipients earning?
	How do wage levels fit into the bigger picture?
	Can families make it on low wages alone?
	Is "welfare reform" helping families climb out of poverty?
	Who is making it? Who isn't making it?
	,,,,,,,,,,,,,,,,,,,,,,,,,,,,,,,,,,,,,,,
Sec	etion III — The Low-wage Labor Market
	Is welfare-to-work working?
	What is a good job?
	Will job prospects for former recipients improve?
	What makes a good job for single parents?

5
9
5
1
7
5

### **Acknowledgements**

A project of this magnitude and length involves the assistance of many people to make it successful. Our deepest thanks go to the unnamed women and men who generously shared their time by participating in our telephone and in-depth interviews.

Faculty, staff, and students associated with the Center for the Study of Women in Society at the University of Oregon contributed their many talents to the production of this report. Cheri Brooks, Shirley Marc, Diana Taylor, Judith Musick, Beth Piatote, Dan Gilfillan, Lin Reilly, and Holly Langan provided invaluable assistance, each in her or his own way.

Other colleagues at the University of Oregon lent expert assistance to help ensure the quality of this report, including Patricia Gwartney and her staff at the Oregon Survey Research Laboratory, Margaret Hallock, Leslie Harris, Ken Hudson, Anne Johnstone, and statistical consultant Robin High.

This report owes a great deal to the support and assistance we received from the Oregon Department of Human Resources, Adult and Family Services Division, especially Jim Neely, deputy administrator, and Sue Smit, Ron Taylor, and Donald Main. Former and current AFS staff members Elizabeth Lopez and Ellen Pimental also were instrumental in assisting us at critical moments.

There are many tireless advocates for poor people in this state who voiced criticisms and gave suggestions on this project over the last several years. We thank them for their concern and assistance. Among those are: Cassandra Garrison and Kim Thomas of the Oregon Food Bank; Lorey Freeman of the Oregon Law Center; and Charles Sheketoff of the Oregon Center for Public Policy. We also would like to thank other researchers associated with the Welfare Researchers Roundtable.

Joan Acker, Sandra Morgen, and Lisa Gonzales

May 2002

## **List of Figures**

Demographics of Those Surveyed
Reasons Respondents Tried To Get Back on Cash Assistance
Hours of Work per Week for Employed Respondents
Percent With Family Incomes Above and Below the Poverty Line
1999 Federal Poverty Guidelines for the 48 Contiguous States
Average Income of Employed Respondents
Strategies Used to Stretch Limited Resources
"Do you have sufficient resources to meet your basic household
Use of Safety Net or Transitional Programs by Former TANF Leavers,
Fastest Growing Employment Fields in Oregon, 2000–2010
Occupations of Respondents at First Phone Survey
Percent of Employed Respondents without Benefits
Employed Respondents with "Good Jobs"
Childcare Problems for Working Parents
Work Status and Reasons for Not Working (12–15 months after leaving assistance) 39
Top 15 Barriers to Getting and/or Keeping a Job
Work Status in Relation to Poverty Status
Types of Health Insurance Coverage Among Respondents
Race and Poverty
Mean Monthly Earnings: Men and Women
Education and Employment Status
Educational Attainment and Poverty Level

# Executive Summary Welfare Restructuring, Work & Poverty

## Policy Implications from Oregon

By Joan Acker, Sandra Morgen, and Lisa Gonzales

The state of Oregon is nationally recognized for making strides in instituting new welfare policies, engaging in restructuring experiments well before the passage of the federal *Personal Responsibility and Work Opportunity Reconciliation Act* (PRWORA) in 1996. Oregon began experimenting with welfare-to-work policies in the early 1990s, although features of its JOBS program changed during the course of the decade. Mirroring the national pattern, Oregon saw dramatic declines in the number of families receiving cash assistance, with caseloads dropping 45 percent between 1996 and 1999.

This report presents results from a two-year study of the experiences of families who left or were diverted from cash assistance (TANF) or Food Stamps in the first quarter of 1998. Our research questions examine the economic status and family well-being of those who left or were diverted from public assistance, focusing on whether poverty and economic hardship were diminished. Our findings and recommendations are based on three sources of data: administrative records; telephone interviews at two points in time over two years with a state-wide random sample of families; and in-depth, in-person interviews with a sub-sample of seventy-eight families at two additional points in time.

Our data show that the effects of PRWORA and state welfare restructuring policies are both **more complex** and **less rosy** than many policy makers admit. During the past five

years, the combination of a strong economy and intensive welfare-to-work policies have reduced caseloads. However, these policies have been far less effective in helping families move out of poverty. The conditions of low-wage work, the scarcity of living-wage jobs, the accumulation of debt, and pervasive problems securing and paying for childcare, housing and health care all profoundly shape the circumstances of poor families' lives. These are issues that should be addressed in the upcoming debates on reauthorization of TANF.

Moreover, both the nation and many states, including Oregon, currently face a much bleaker economic picture than in 1996 when Congress initially passed PRWORA. At this writing, Oregon has the highest unemployment rate in the country, at 8 percent. This is Oregon's highest unemployment rate since January 1993. Not surprisingly, between January 2001 and January 2002, welfare case-

loads in the state have been slowly on the rise, showing a 15.8 percent increase.\*

\*Oregon TANF caseload statistics are available online at www.afs.hr.state.or.us/papage.html

The findings we present in this report are consistent with research gathered from many other states. Congress now has the opportunity to reconsider policies in light of the extensive documentation of the impact of PRWORA across the country. There is much work to be done if welfare restructuring is to be part of a concerted social policy focus to reduce poverty and to protect the economic security of our nation's families.

## Major Findings of the Oregon Study

- 1. While welfare-to-work policies appear to promote employment (at least when the economy is strong), a significant number of employed respondents reported inadequate wages, limited employment benefits, and little to no job mobility.
- Eighty percent of respondents were working at some point during the two years of our study.
  - > 58 percent were employed at both survey times
  - > 61 percent of those not employed at the first survey had worked during the previous year
- However, a significant number of respondents were not employed.
  - 34 percent were not employed at our first contact
  - > 28 percent were not employed at our second contact
- Despite working long hours, few respondents earned wages that met the basic needs of their families.
  - 18–21 months after exiting programs,
     48 percent of respondents had family incomes below the poverty line
  - > during the same period, the average monthly take-home pay for respondents was \$1,016
  - women were earning 72 percent of what men were earning
- Data from the Oregon Employment Department (third quarter 1999) show that former recipients saw scant increases in pay.
  - > 49 percent experienced a modest earnings increase over a twenty-one-month tracking period
  - > 24 percent saw their earnings decline
  - > 27 percent had too little employment to calculate earnings trajectories

- Most employed respondents worked in the low-wage sector.
  - less than 14 percent held jobs that allowed them access to more than a poverty-level wage, health insurance, and other benefits
- 2. After having left (or being diverted from)
  TANF or Food Stamp programs, many
  respondents lived with economic hardships and reported an ongoing need for
  some form of public assistance.
- Respondents defined three major barriers to getting and keeping a job:
  - problems with job availability and job quality
  - problems with childcare quality and costs
  - > health problems
- Data from the Oregon Department of Adult and Family Services (AFS) show that many former welfare clients have continued to need public assistance.
  - at some point during the two years of our survey, 90 percent of those who left or were diverted from TANF used Food Stamps
  - > 85 percent of those who left the Food Stamp program returned to it
  - 87 percent of those who left or were diverted from TANF relied on the Oregon Health Plan
  - 42 percent of those who left or were diverted from TANF used the employment-related daycare program
  - 35 percent of those who left or were diverted from TANF had to go back on TANF

- Many suffered significant economic hardship, including:
  - an inability to afford the cost of adequate housing
  - > an inability to afford quality childcare and healthcare
  - > ongoing food insecurity
  - increased vulnerability to debt
- Childcare problems were significant for these families.
  - more than one-third of respondents reported problems with childcare at both surveys, most commonly problems with cost, accessibility and quality
  - at our second survey, half the respondents with children under the age of six reported problems with childcare
  - even those who said they were satisfied had to rely on cumbersome and often precarious childcare arrangements
- Many families had limited access to health insurance or related benefits.
  - nearly 30 percent reported they had no health insurance coverage
  - > 41 percent of respondents employed at both survey times lacked employerprovided health insurance benefits
  - > 50 percent had no paid sick leave
- 3. Increased economic security for lowincome families requires an investment in education, training, and the maintenance of safety-net programs to meet both short- and long-term needs.
- Poverty rates fall as education levels rise; but very few respondents were able to obtain education or participate in specialized job training programs during the study.
- More than 80 percent of respondents with less than a high school degree had

- incomes below the poverty line compared to 72 percent of those with a high school degree and 47 percent of those with an associate's degree.
- Those who report they are "doing better" at meeting basic needs tended to have access to critical resources, including:
  - regular help from extended family members
  - > access to a second income
  - support through low-income housing subsidies
- Respondents voiced the need for a system with more flexibility to address the shortand long-term needs of low-income families. Common problems included:
  - an abrupt decrease or loss of needed Food Stamps, health benefits, or childcare subsidies when incomes began to rise, even modestly
  - serious hardship when diversion strategies blocked access to TANF and other forms of public assistance
- 4. One size does not fit all. States need a degree of flexibility to respond to the different structural reasons for poverty that affect different groups, including women, families of color, people with disabilities, and people in communities without an adequate supply of jobs.
- In Oregon, Hispanic respondents are more likely to have family incomes below the poverty line, compared to white respondents and other respondents of color.
- As long as the wages of women, especially women of color, continue to be lower than those of men, and women bear disproportionate responsibility for caring for children,

- economic supports for families headed by women will be necessary to foster family and child well-being.
- Families in some rural areas have neither the job opportunities nor many of the human and educational services available to those who live in many urban areas.

#### **Policy Recommendations**

The primary goals of welfare policy should be the **reduction of poverty** and the **enhancement of economic security** of this nation's most vulnerable families. Based on our research we advocate these policies:

#### 1. Provide living-wage jobs.

- Develop the workforce and implement tax policies that foster the creation of livingwage jobs and meaningful job ladders.
- Raise the minimum wage so that fulltime employment brings a family's income above the poverty line.
- 2. Make childcare resources more widely available to low-income families.
  - Increase federal funds for childcare so that families who need childcare assistance get it.
  - Expand eligibility for subsidized childcare.
  - Enforce quality standards for statesubsidized childcare.
  - Encourage more childcare options outside the eight-to-five work week.
  - Make childcare tax credits refundable at both the federal and state levels.

- 3. Expand eligibility for safety-net programs, such as the Earned Income Tax Credit, Food Stamps, the Oregon Health Plan, and childcare and housing subsidies.
  - Change program eligibility so that crucial supports (food, health care, childcare and housing subsides) decrease more gradually when people are working and their incomes rise modestly.
  - Increase outreach to ensure that lowincome families with and without an employed breadwinner understand eligibility criteria and can access public assistance.
- Broaden health care availability for lowincome families to alleviate financial hardship and the accumulation of extensive medical debt.
  - Expand income eligibility levels for subsidized health care (e.g., the Oregon Health Plan, Medicaid).
  - Develop tax credits and other strategies to encourage employers to provide affordable, decent health insurance to employees and their families.
- 5. Increase federal and state funds for affordable housing and make housing subsidies available to a larger proportion of those who are income-eligible.
  - Address the dire shortage of housing subsidies and public housing to reduce homelessness and waiting periods for subsidized housing.

- 6. Welfare policies should not discourage the education (including higher education) and hard-skills job training. Give states more flexibility and adequate resources to provide high-quality education and training opportunities.
  - Lengthen the federal twelve-month time limit for vocational education and training, and change state policies that disallow education and training as work activities.
  - Define "training" more broadly to include the attainment of hard skills and postsecondary education.
  - Increase funding for training and education through the Workforce Investment Act.
- 7. Expand eligibility for legal immigrants for TANF and other public assistance.
  - Allow states to use federal TANF funds to provide support to legal immigrants who have lived in the U.S. for less than five years.
  - Ensure that state welfare programs offer services in the languages of immigrant groups in their communities and offer and count English-language training as part of job-readiness training.
- 8. Address the high rate of poverty of single mothers through employment services and supports, public assistance, and opportunities for education and training.
  - In the absence of paid maternity leave, TANF should remain a viable option for low-income women who need economic support in order to care for infants and young children.

 Congressionally mandated participation in employment activities should consider the value and demands posed by unpaid caregiving work in the home.

#### 9. Improve welfare case management.

- Mandate reasonable caseloads to enable caseworkers to address client needs.
- Support the development of workers' knowledge and skills.
- Foster a supportive and respectful atmosphere for welfare clients.

#### **Conclusion**

Real national security depends on enhancing the **economic security** of all our nation's families, especially those who are most disadvantaged. We need social welfare and other policies that

- ensure that those who work for a living can support their families on the wages they earn
- value the socially necessary work of caring for and sustaining families
- provide necessary resources for those who want to pursue advanced education and hard-skills training
- maintain a decent safety net to protect families during a recession, when local/regional labor markets do not provide sufficient jobs for all workers, or when health or other problems make employment difficult or unwise for family well-being.

# Are the New Welfare Policies Working?

The state of Oregon is nationally recognized for making strides in instituting new welfare policies, engaging in restructuring experiments well before the passage of the federal *Personal Responsibility and Work Opportunity Reconciliation Act* (PRWORA) in 1996. Oregon began experimenting with welfare-to-work policies in the early 1990s, although features of its JOBS program changed markedly during the course of the decade. Mirroring the national pattern, Oregon saw dramatic declines in the number of families receiving cash assistance, with caseloads dropping 45 percent between 1996 and 1999.

However, even a dramatic caseload decline does not in and of itself fully answer the question: **Are the new welfare policies working?** 

To more accurately answer that question, it is necessary to examine how the families impacted by these polices are faring.

- Are respondents employed, and if so in jobs that allow them to earn enough to meet the basic needs of their families?
- Do the new policies help families climb out of poverty?
- Are families falling through the cracks in the new policies and, if so, what can be done to assist them?
- Should efforts to remove individual "barriers" to employment (transportation, childcare, promot-

ing "job readiness") be matched by intensive efforts to address structural realities of the labor market?

• What policy changes are needed to better address the continuing problems of poverty in this country?

This study explores these questions, and more. Our findings shed light on a series of critical questions that policy makers must confront as they consider how to meet the complex needs of poor families and communities.

This report presents results from a two-year study (1998–2000) of the experiences of families who left or were diverted from cash assistance (TANF) or Food Stamps in the first quarter of 1998. It is based on research done by a team of social scientists from the Center for the Study of Women in Society (CSWS) at the University of Oregon. The study was funded by the Oregon Department of Human Resources, Adult and Family Services Division, and by the Women in the Northwest Research Initiative based at CSWS.

Our findings and recommendations are based on three sources of data: administrative records; telephone interviews at two points in time over two years with a state-wide random sample of families; and in-depth, in-person interviews with a sub-sample of seventy-eight families at two additional points in time. This research design enabled us to follow the lives and changing fortunes of a statewide sample

of respondents over a two-year period. This extended period of contact, along with access to administrative data from welfare and employment departments, produced rich and layered results.

Our data show that the effects of PRWORA and state welfare restructuring policies are both **more complex** and **less rosy** than many policy makers admit. During the past five years the combination of a strong economy and intensive welfare-to-work policies have reduced caseloads and promoted employment for a majority of families. However, these policies have been far less effective in helping families move out of poverty. The conditions of low-wage work, the scarcity of living wage jobs, the accumulation of debt, and pervasive problems securing and paying for childcare, housing, and health care all profoundly shape the circumstances of poor families' lives. These are some of the issues that must be addressed in the upcoming debates on the reauthorization of TANF.

Moreover, both the nation and many states, including Oregon, currently face a much bleaker economic picture than in 1996, when Congress initially passed PRWORA. At this writing, Oregon has the highest unemployment rate in the country, at 8 percent. This is Oregon's highest unemployment rate since January 1993. Not surprisingly, between

\*Oregon TANF caseload statistics are available online at www.afs.hr.state. or.us/papage.html January 2001 and January 2002, welfare caseloads in the state have been slowly on the rise, showing a 15.8 percent increase.\* However, just as caseload declines should not

be a singular indicator of programmatic success, rising caseloads should not be interpreted as failure — if one presumes that our country can and should provide a safety net for families during times of economic hardship.

The findings we present in this report are consistent with research findings from many

other states. Congress now has the opportunity to reconsider policies in light of the extensive documentation of the impact of PRWO-RA across the country. There is much work to be done if welfare restructuring is to be part of a concerted social policy focus to reduce poverty and to enhance the well-being of our nation's families.

# A Study of Former Welfare Recipients in Oregon

### What Did We Study?

In March 1998, the Center for the Study of Women in Society at the University of Oregon (CSWS) began a two-year project under a contract with the Adult and Family Services Division of the Oregon Department of Human Resources (AFS) called "Oregon Families Who Left Temporary Assistance to Needy Families and Food Stamps: A Study of Economic and Family Well-being." We gained insight directly from those who had left or were diverted from cash assistance (TANF) or Food Stamps in accordance with new welfare rules.

We began by asking more than nine hundred women and men from across the state detailed questions about their experiences since leaving TANF or Food Stamps. We inquired about

- whether the work they found provided adequate wages and benefits
- what their childcare arrangements were
- if health insurance was available to allow families to access medical care
- and most importantly, if their experience of economic hardship and insecurity had diminished.

Over a two-year period, we contacted the larger sample twice. Out of the larger sample, we drew a quota sample of seventy-eight families

to interview in-depth. We interviewed these seventy-eight families between and after the two telephone interviews.

## Why the CSWS Study Is Important

- It looks at a wider range of poor families than many other studies, including not only those who left TANF, but also those who were diverted from TANF, as well as those who left Food Stamps.
- Our random sample indicates tremendous variation in the family situations of recipients, defying stereotypical explanations for why people end up needing assistance.
- Oregon received a federal waiver to experiment with new welfare programs several years before the federal welfare reform act, making it a state with a longer history of restructuring.
- Oregon is perceived nationally to have a high-quality welfare system.
- Oregon's demographics predominantly white, with a significant population of rural poor —emphasizes the reality that poverty exists across race boundaries and beyond urban centers.

#### Whom Did We Study?

The Oregonians in our sample represent people you'd expect to see on a bus, in the grocery store, or walking their children to school. They are not a collection of people with uniform problems, challenges, or joys. Their particular circumstances vary greatly from one

\*We have changed the names of study participants. another. What they share is a struggle against poverty. Just a few examples of those\* who participated in our in-depth interviews are:

 Celia Cerillo, a forty-two-year-old divorced Latina woman who left TANF and moved

- with her teenage son rural Oregon seeking financial stability
- Leslie Houseman, a mixed-race mother in her early twenties who is separated from her husband; diverted from TANF, she lives with her young child in a city
- Sophie Davis, a single white woman in her twenties who has a young daughter; she resides in a small town in eastern Oregon
- Dan Olsen, a divorced white man in his early forties who left the Food Stamps Program and lives alone in a coastal town; he is the father of two children, neither of whom live with him.

### **Study Sample and Methods**

The study conducted by the Center for the Study of Women in Society consists of three parts:

- telephone survey interviews with a statewide random sample of program leavers at two points in time (12–15 months and 18–21 months after program exit or diversion)
- in-depth, in-person interviews with a subsample of the survey sample
- administrative data collected by the Adult and Family Services Division of the State of Oregon (AFS) and wage data from the Oregon Department of Employment, covering the period of the study.

The statewide random sample was drawn by the Oregon Survey Research Laboratory from a complete listing of TANF leavers and diverted, as well as Food Stamp leavers, who had left those programs in the first three months of 1998. This list was supplied by AFS.

#### Of this sample:

- 970 respondents completed the first telephone survey\* (28 percent of the original sample)
- 756 of this group completed the second telephone survey (78 percent of original respondents)

A quota sample of 78 was drawn from the original 970 respondents for in-depth interviews. The sample was chosen to reflect the diversity of the original sample by race, gender, geographic location, family structure, respondent age, and number and age of children. Sixty-five of these respondents were located for a second in-depth interview.

\*In the first telephone survey, we reached 28 percent of the randomly selected statewide sample. Our examination of earnings data, demographic data, and welfare use data for a sample of non-respondents and the sample of respondents shows that there are only slight differences. The people we were not able to reach are not substantially different from those we did. We also compared those we reached in the first survey but not the second, and, again, the distribution of earnings histories and demographic characteristics were similar, indicating that we did not lose a group systematically different from the original group of respondents.

Like the rest of our sample, these Oregonians struggle within those circumstances to balance work and family, to stay healthy, and to establish a long-term sense of stability for their families. What makes these people — and the others we spoke to — different is that they face serious economic insecurities and often confront hunger, poverty, and despair.

Three groups were interviewed for our study:

- TANF leavers, made up of families who had received cash assistance in the past, but had left the program and did not return to TANF for at least two months afterwards
- TANF diverted, made up of families who had applied for assistance but did not become recipients for a variety of reasons
- Food Stamp leavers, made up of families who had received Food Stamps but had left the program and did not return for at least two months.

#### Who Are the TANF Diverted?

Those diverted from TANF are not often included in studies of families who have exited welfare. We decided to examine the experiences of this group to understand how the state's diversion policies — meant to decrease welfare rolls — affect families who seek, but do not get cash assistance.

Diversion policies manifest an implicit goal of reform, which is to decrease the number of people who enter the welfare rolls initially.

One strategy AFS employs to divert TANF applicants is to provide one or more payments, as a way to address a family's immediate need for support. Another form of diversion requires applicants to engage in a lengthy assessment and job search process prior to qualifying for TANF supports. Some applicants do find a job or some other solution during this process.

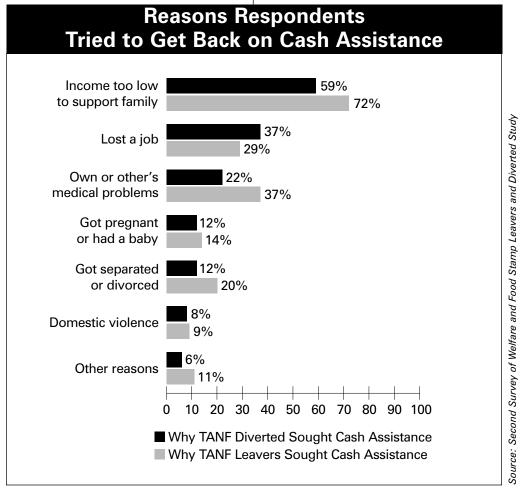
	Demographics	of Thos	e Survey	red
		TANF Leavers	TANF Diverted	Food Stamp Leavers
Gender	Men	7%	21%	14%
	Women	93%	79%	86%
Race	White	82%	85%	80%
	African-American	7%	5%	3%
	Hispanic	5%	5%	10%
	American Indian	4%	1%	3%
	Asian-American	1%	1%	1%
	Mixed	1%	2%	3%
	No Answer	0%	<1%	0%
Adults in	1-adult household	81%	67%	62%
Household	2-adult household	19%	33%	38%
	More than 2 adults			<1%

Source: First Survey of Welfare a

## Our study found that a significant proportion of families diverted from TANF did not receive the services or help they originally needed.

These diversion policies and practices assume that families diverted from TANF are struggling due to a temporary crisis that can be addressed primarily by getting a job. We found that TANF-diverted respondents were more likely than other respondents to ultimately go on (or back on) TANF during the two-year period of the study.

AFS administrative data indicate that 46 percent of those diverted from TANF during the project either went back on TANF or reapplied



Note: Figures do not add up to 100 percent because respondents could choose more than one reason.

for it. Those who left TANF had a return rate of 24 percent. By the time of our second survey, 49 percent of TANF diverted respondents had returned to AFS in search of services.

This suggests that the constellation of needs experienced by diverted respondents is similar to TANF recipients, that their hardship is not often temporary, and that diversion policies should be re-examined.

## TANF Leavers vs. Food Stamp Leavers

Some policy makers and many in the general public imagine a bold line dividing two categories of poor families:

- those who depend on cash assistance for *income*
- those who need only Food Stamps more often than not, families with at least one employed adult.

In fact, most low income families — in Oregon as well as nationally — move in and out of the labor force and on and off cash assistance. This explains why we found so few differences between Food Stamp leavers and TANF leavers.

Many TANF leavers have long work histories; just as many Food Stamp leavers have at one time or another received cash assistance. Very few families remain welfare-reliant for long periods of time.

In this report we argue that the hardships described by respondents — across all welfare categories — are shaped in significant ways by the conditions of low-wage work.

## The Struggle for **Self-sufficiency**

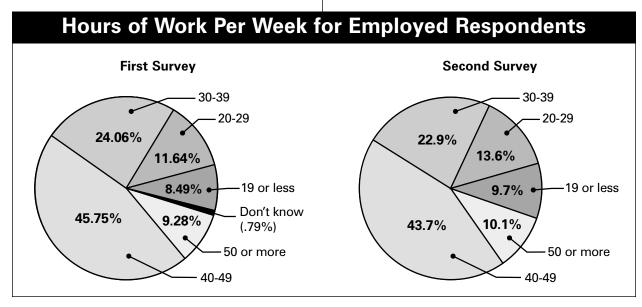
## Are Former Welfare Recipients Working?

At the time of the first survey, 66 percent of our respondents reported being employed. Six months later, 72 percent were employed. Nearly 80 percent of respondents worked at some point over the course of the two interviews.

- 58 percent of respondents were employed at both survey times
- 13 percent were employed at the first survey but not the second

- 8 percent were employed at the second survey but not the first
- 19 percent were not employed at either survey
- 61 percent of those *not employed* at the first interview had worked within the last year.

Forty-two percent of respondents at our first survey had a job tenure of thirteen months to more than five years. At our second survey, that number rose to 47 percent. Employed respondents said they were eager to have a job that was secure and stable, and one to which they could build commitment.



Source: First and Second Surveys of Welfare and Food Stamp Leavers and Diverted Study

Even with jobs, most families continued to suffer significant financial hardship because their earnings are low, on average about \$1,000 per month.

The majority of respondents reported working thirty or more hours per week at both surveys (79 percent at the first survey and 77 percent at the second). More than 50 percent of respondents were working forty or more hours a week at both surveys.

#### **Percent With Family Incomes Above and Below** the Poverty Line 100% 90% 80% Above Poverty Level 70% Source: Second Survey of Welfare and Food Stamp Leavers and Diverted Study 60% 54% 52% 50% 43% 40% 30% 20% 10% 0% poverty line 10% 20% **Below Poverty Level** 30% 40% 50% 45% 46% 60% 55% 70% 80% 90% 100% **TANF TANF** Food Leavers Diverted Stamp Leavers

Note: As measured by "last month's family income," Survey 2.

## What Kind of Wages Are Former Recipients Earning?

Despite employment and long hours of work, the majority of our survey respondents had low earnings. The mean monthly take-home pay of those employed at our first survey was \$995.60. Six months later, it was \$1,016.32, an increase of 2 percent. One quarter of our respondents reported that their earnings actually decreased during the six-month period between the two surveys.

Though the proportion of survey respondents who had incomes above the federal poverty level increased modestly over time, the proportion of families living below the poverty

# 1999 Federal Poverty Guidelines for the 48 Contiguous States and the District of Columbia

Number in Family	Gross Monthly Income	Gross Yearly Income
1	\$687	\$8,240
2	\$922	\$11,060
3	\$1,157	\$13,880
4	\$1,392	\$16,700
5	\$1,627	\$19,520
6	\$1,862	\$22,340
7	\$2,097	\$25,160
8	\$2,332	\$27,980
Over 8 add for each child	+\$235 d	+\$2,820

Source: U.S. Department of Health and Human Services ASPE: (http://aspe.os.dhhs.gov/poverty/99poverty.htm) \*Earnings data are for survey respondents. "Family income" includes income from all sources, such as a second earner, child support, or social security.

line remained high. At our second survey, 48 percent of respondents reported family incomes below the poverty line.\*

## How Do Wage Levels Fit into the Bigger Picture?

Oregon's status today as a state officially in recession, along with the expected continued loss of jobs in all sectors, puts low-income families at an even higher risk of hardship and rising poverty. Many respondents reported working part-time and/or in temporary jobs. Lowwage jobs, filled by part-time and/or contingent labor, are less likely to provide consistent access to wages or to unemployment insurance when the job is lost. Even for those who do qualify, the benefits (which only make up part of one's lost income) do not always meet families' basic needs. Lacking the financial buffers required to weather job and income losses, low-income people are extremely vulnerable to crises. With the cutbacks in eligibility for TANF and other welfare programs, families facing job reduction and loss are less able to access welfare as a safety net.

Such hardships may affect rural families differently and, perhaps, more severely than Oregon's urban poor. Our study revealed a

## Average Income of Employed Respondents

## Mean take-home pay per month

Survey 1	\$995.60
Survey 2	\$1,016.32
Difference	\$20.72 or a 2% increase

Note: Data includes employed respondents who answered both surveys (total = 765).

contrast between urban and rural configurations of poverty and work within the state. The diminishing access to secure jobs with higher wages, along with the vagaries of seasonal work and the more limited availability of community resources, has created a grim rural pattern of need.

In addition, the perception of a booming economy has obscured the level of debt many poor families carry in order to make ends meet. The debt-to-income ratio for low-income households is rising and the ability to stave off crises is diminishing during the current eco-

nomic downturn.\*\* A significant number of families in our in-depth sample described being burdened by accumulated debt. Frequently, this debt came as the result of health problems that

\*\*National Campaign for Jobs and Income Support, "A Recession Without a Safety Net," October 2002.

required medical care during times when families were without insurance coverage. Many respondents described the strain they experienced trying to manage the onslaught of debt on limited and often unstable incomes.

A study by Lisa Keister,\*\*\* analyzing wealth in the United States, describes an

increase in the number of families who had zero or negative financial wealth during the early 1990s. Between 1989 and 1995, the per-

\*\*\*Lisa Keister, Wealth in America, Cambridge University Press, 2000, p. 60.

centage of families without any financial wealth rose to 29 percent. Without the ability to save money, families incur substantial debt even during short periods of unemployment or in the face of health, housing, or other crises.

## Can Families Make It on Low Wages Alone?

Many of our employed respondents found themselves in financial trouble as they lost eligibility for critical assistance programs. The welfare system regards Food Stamps, childcare subsidies, the Oregon Health Plan, and other programs as temporary safety nets for people in transition to the work force. However, many families continue to rely on such programs because low wages alone cannot meet their most essential needs. As a result, losing eligibility becomes a serious blow.

Unfortunately, a twenty-five-cent per hour raise in wages — just a few dollars per paycheck — can snatch away subsidies on which families rely. A small increase in income can mean that critical help with childcare is denied or that housing is no longer affordable due to the loss of a subsidy. A tiny raise in pay might equal the end of health insurance and Food Stamps. Robbed of the assistance programs

that kept their financial situation from collapsing, low-income workers can become quickly smothered in debt, despite putting in long, hard hours at their jobs.

For example, Connie Rounds, a white, fortynine-year-old mother of two teenagers, left TANF after securing a twenty-hour-per-week job as an aide in a residential health facility for the elderly. Because she was working halftime and, therefore, did not qualify for health insurance through her employer, Rounds relied on the Oregon Health Plan for benefits. With the support of her welfare case manager, she used off-work time to prepare for certification as a licensed practical nurse.

#### **Rural Issues**

Tom Nelson and his family live in a small town in eastern Oregon. During an in-depth interview, he expressed frustration with AFS policies and processes that don't take into account the circumstances of differing communities. "You have to understand that [AFS] is geared more to people that are in the big city, but out here you have to follow the same rules.... We've taken advantage of the food bank from time to time. We haven't recently, although we could, and part of it is we live far enough out that we have to drive thirty miles."

Nelson noted that rural communities face particular circumstances that stem from a limited economic base, including less job availability and a predominance of seasonal work. The accessibility of welfare and other community resources for families scattered long distances also can pose a problem. And rural residents have fewer opportunities to enter school or specialized job training.

According to a recent report from the Oregon Center for Public Policy, nearly all of rural

Oregon has experienced unemployment rates 20 percent higher than the national average in recent years.\*

Oregon's rural counties have been especially dependent on declining resource-based industries. And rural workers often have shored up income gaps with periods of unemployment insurance and/or welfare supports, both of which have become less obtainable during the era of reform.\*\*

\*M. Leachman and C. Sheketoff, "Helping Rural Oregonians Avoid Hunger," Oregon Center for Public Policy, 2000, p. 3.

\*\*See also an updated list labor surplus areas in Oregon from the Employment and Training Administration Office of the U.S. Department of Labor (November 2001).

So, although the state's current recession is hitting residents in the cities as sharply as those in the country, long-term economic development and job growth has been slower in rural areas. Thus, rural people tend to be more vulnerable to poverty and have fewer community resources than urban and suburban Oregonians.

But then Rounds's boss began to insist she work additional hours to cover an employee shortage. In order to keep her job, she worked the extra hours. And shortly, she received a letter stating that because she earned \$5 over the limit, she was no longer eligible for the Oregon Health Plan. When, a few months later, Rounds discovered a potentially cancerous lump, she was still uninsured. She incurred a \$3,000 debt for the biopsy, a debt she still is trying to repay. The inflexible structure of the system created an undue hardship for a woman trying hard to improve her job prospects. Working as a fulltime employee actually undermined her financial stability.

Historically, those who received welfare often struggled with hardships associated with low-wage work, but they could seek cash assistance or other supports from the state in times of crisis. This buffer is far less available under today's welfare policies. In fact, the structure of "reform" inadvertently punishes those trying to get ahead. Ironically, the system sometimes frightens clients into avoiding pay raises or better jobs — because they risk losing health insurance or subsidized housing.

"We got it real fast, a hard kick," noted Robin Crocker, a white married woman in her early twenties whose family fell on hard times when their income became too high to qualify for Food Stamps. "The second you get in a bind they are not willing to stand back and help you out of that bind," she added. "Once you get there, you can't get out without help. And nobody is willing to help."

Receiving emergency assistance can sometimes make all the difference. For instance, Darcy Williams, a divorced white woman in her early twenties, was able to find employment and adequate childcare largely because AFS helped her with car repair costs. "They put close to \$400 in the vehicle just to keep me out on the road and get me a job," she said. "If it wasn't for them, I wouldn't have the job and I wouldn't have daycare."

These kinds of support payments can be critical for families, but their availability depends on sufficient federal and state funds.

## Is "Welfare Reform" Helping Families Climb Out of Poverty?

Some families in our study report that they are doing slightly better under welfare restructuring. Others are doing about the same. And some are facing even more financial hardships.

Most families in our survey suffered serious financial strains. Respondents had to employ a range of strategies that were hard on their families, despite the fact that the majority earned an income. Eighty percent of those we spoke to said that, out of necessity, they paid bills late. Half were forced to ask family members or

## The Tax Burden for Low-income Families

The Oregon Center for Public Policy (OCPP) has examined the tax burden for the lowest income quintile population in the state. Researchers found that, compared to other states, Oregon's tax structure places a higher overall taxation rate on lower income households.

"The bottom 20 percent of Oregon households pay 12.3 percent of their income in state and local taxes, while the top 20 percent pays only 11.8 percent," writes Jeff Thompson in the OCPP's report, "Clearing the Air on Tax Day: Assessing the Tax Burden in Oregon" (April 2001). friends for money and gifts. Almost half ate at a food kitchens or picked up a food boxes regularly. One-quarter skipped meals because they didn't have enough money to buy food.

The hardships reported in our study reflect broader patterns across the state. Census statistics from 2000 reveal that 11.6–12.8 percent of Oregonians live at or below the federal

\*This range is derived from two averaged statistics from the U.S. Census Bureau and the Current Population Survey (March 1999, 2000, and 2001).

\*\*U.S. Census Bureau, "Population and Housing Profile: Oregon," 2001.

\*\*\*M. Leachman, "Hunger in Oregon," Oregon Center for Public Policy, 2001. poverty line.\* The number of poor people has increased along with the state's population. Access to affordable housing has decreased steadily over the last decade, with 76 percent of poor households paying more than 30 percent of their income in rent.\*\*

Food insecurity is a growing problem for Oregon families. According to recent census statistics, 160,000 households in Oregon are food insecure.\*\*\*

When we surveyed families six months after initial contact, most were still just hanging on by thin threads. Although percentages dropped modestly, many respondents still went without medical care, took in roommates, or sold personal possessions. They were barely scraping by, even though they had done everything the welfare system said they should do.

The data we collected powerfully indicate that, though most people who left TANF had jobs, the dearth of decent wages subverted rather than encouraged their long-term stability.

Many families in our study were not making it on low wages alone. Almost 60 percent said their income was too low to adequately support their families. Thirty-five percent of these respondents were hovering so close to poverty they found it necessary to return to TANF during the two-year period of our study.

#### Who Is Making It?

Those in our study who reported the most success in meeting basic household and family needs were families that had two adults bringing home an income. Whether the adults were married or not, two-income households were far more likely than single-parent households to have sufficient resources.

However, the very presence of dual-income parents in our sample (122 woman and 49 men) indicates that many two-parent families

## **Food Insecurity**

In 1999, the U.S. Department of Agriculture (USDA) released the findings of a nation-wide study of food insecurity and hunger.\*
Oregon was one of eleven states with levels

of food insecurity above the national average, and 5.5 percent of Oregon's families were considered "hungry," compared to 3.6 percent nationally.

\*USDA, "Food Security in the United States: Conditions and Trends, 2001."

In a recent report on national trends, the USDA emphasized the variation of food insecurity and hunger across household types: Households with incomes below the poverty line, households headed by single women, and households headed by racial

or ethic minorities experience food insecurity and hunger at much higher rates. Comparable studies conducted at the state level show similar results.\*\*

\*\*For instance, see Oregon Food Bank, "Profiles of Poverty and Hunger in Oregon, 2000."

Welfare reform was associated with the reduction in households receiving Food Stamps. In Oregon this has been accompanied by a parallel increase in use of emergency meal sites and food banks. However, with changes in eligibility requirements and an outreach program, Food Stamp usage increased rapidly in 2001, after our study was completed.

are not, in fact, doing well. Two parents living together does not necessarily mean poverty reduction, particularly since many such households depend on one parent working inside the home caring for the children.

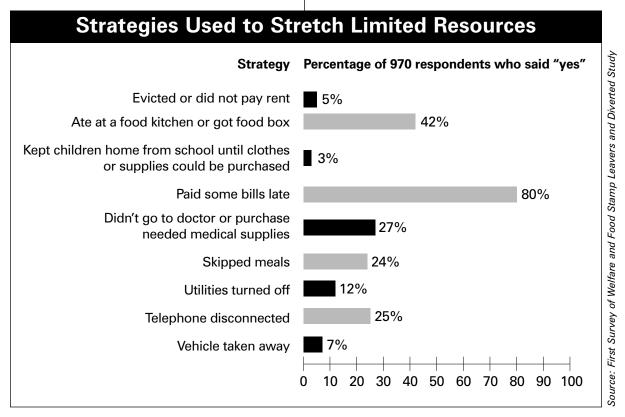
Eleven percent of in-depth interviewees were not making ends meet. Three-quarters of the families were either barely making it, meaning they were struggling month to month to meet their basic needs, or they were able to make ends meet but had no buffer for emergencies or unexpected costs. Thirteen percent were categorized as "doing better," because they reported enough financial stability to manage monthly expenditures without constant pressure, while they began to move out of debt and began to establish some bit of security.

Nine out of ten of the families who reported the fewest financial difficulties had two incomes. Others got regular help from extended family members. And many were able to rely on extended family members to provide free childcare.

Housing subsidies are another resource that makes economic survival possible, according to a number of our respondents. In the second survey, 20 percent of the respondents reported receiving a housing or rent subsidy. A third of the families in our in-depth study reported either rent subsidies, low-income house loans, or rent-free housing.

The cost of housing varied greatly across respondents, but the likelihood that low-income families were spending a large part of their monthly budget on housing was high.

Another source of income for families doing relatively better is child support, but the issue



Note: Includes TANF Leavers, TANF Diverted, and Food Stamp Leavers

of child support can be extremely complex. A relatively small proportion of single parents in our study received regular child support payments, even when a court order mandated them. As low-wage earners, some divorced parents cannot afford to pay child support. However, when the state prepares materials for policy makers about welfare leavers' income supports, it assumes receipt of child support as a regular source of income.

Instead, child support should be regarded by welfare authorities as an unreliable source of income and, also, as a family-sensitive issue.

#### **Help During Hard Times**

Oregon's unemployment rate for January 2002 rose to 8 percent, a job loss increase well above rates seen in recent years. State statistics on the TANF caseload shows a rise over the same period. According to AFS figures from January 2002, there was a 15.8 percent increase in the number of TANF cases compared to the year before.

Even before the economic slowdown, many families we surveyed who left or were diverted from TANF had to rely on state assistance — when they could qualify — just to get by.

- 90 percent used Food Stamps at some point during the study
- 87 percent relied on the Oregon Health Plan
- 42 percent relied on Employment Related Day Care (ERDC)

The percentage who reported they needed help but could not get it rose from 22 percent to 27 percent by our second survey. Many respondents explained that their incomes were slightly too high, or that they could not afford the required co-payments with the Oregon Health Plan or ERDC.

Some families work out informal arrangements — the absent parent supplies food, cash, transportation, and/or childcare as he or she is able. In such situations, child support enforcement can damage family stability, particularly in cases where formerly cooperative arrangements fall apart in an increasingly adversarial climate fostered by the interventions of child support enforcement.

#### Who Isn't Making It?

Those in our study who received neither regular child support payments nor financial help from extended family members described a precarious reality. For example, TANF leaver Maya Bronson is a single mother in her early twenties. After leaving welfare she had worked for the same company for more than two years, gaining responsibility and more

## **Child Support Hard to Enforce**

The AFS quarterly report for March 2001 suggested that 51 percent of Oregon families with court orders would receive a child support payment sometime during the year. Thirteen percent of these families were identified as TANF recipients. Although the number of recipients who could access support seems low, the figures would be even lower if AFS records tracked the amount of money and the number of payments families actually received.

About half of the respondents in our study had court orders for child support, but fewer than 20 percent received it regularly. During the last six months of the study, two-thirds of those with orders did not receive support in the correct amount or on time.

stable hours as her experience in the workplace increased. Rather than easing her difficult financial situation, however, this regular employment added to her economic stress.

A twenty-five-cent per hour raise caused Bronson and her young daughter to lose their Food Stamps and also raised Bronson's child-care subsidy co-payment to a level she could no longer afford. When we last spoke to her, she was relying on her mother across town for childcare, which meant that Bronson's daughter spent most nights with her grandmother. Not only was Bronson unable to spend adequate time with her daughter, the two weren't even able to sleep in the same house.

The most disastrous blow dealt to Bronson was loss of the Oregon Health Plan, again because she earned slightly more than the eligibility income level after a small raise. She abruptly was told one day that she no longer had coverage. She explained, "They don't give

you any time to make arrangements, like to look into something else."

Working a fulltime, regular shift at a consistent job did not ultimately improve Bronson's finances, nor did it create more stability for her child. The gain in pay was offset by the loss of Food Stamps, childcare subsidy, and health insurance, leaving this small family in dire circumstances, with little chance of improvement in the foreseeable future.

Sophie Davis is another woman who felt trapped by poverty, though she was working fulltime. A single mother with a four-year-old daughter, Davis's low-wage job in a fast food restaurant did not provide even enough money for the family to eat regularly. Davis soon had to resort to dropping her child off at daycare in time for snacks and eating what she could at McDonald's, her place of employment. Despite working long hours, Davis and her daughter continued to live far below the

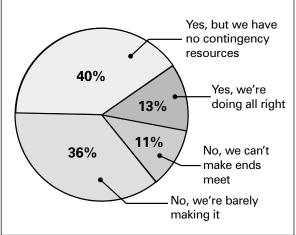
## Oregon's Unmet Housing Need

The Oregon office of the federal Housing and Urban Development agency (HUD) reports that the incidence of unmet housing needs rose continuously in the state throughout the 1990s:

"While Oregon's population grew by 16 percent between 1990 and 1999, the number of families paying more than half of the income for housing rose 23 percent, indicating a growing number of households with extreme housing needs."

—as quoted by J. Thompson and M. Leachman in "Prosperity in Perspective: The State of Working Oregon," Oregon Center for Public Policy, 2000, p. 30

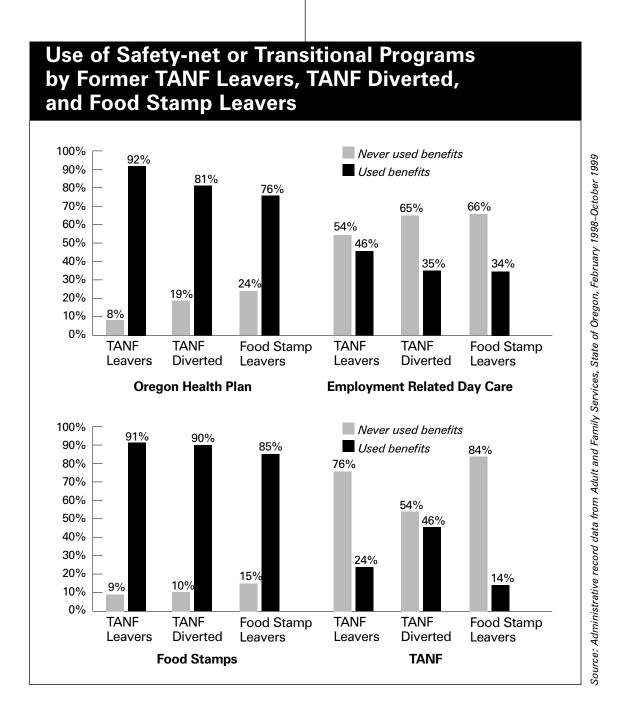
# "Do you have sufficient resources to meet your basic household and family needs?" What Study Participants Said



Source: In-depth interviews, CSWS Welfare Research Team

federal poverty line and often lacked even the most fundamental needs, such as food.

Self-sufficiency is an elusive goal for families dependent on the low-wage labor force or who have health or other problems that make employment difficult. Many of these families continue to need the benefits provided by a safety net. As our data show, a very large proportion of families continue to use the Oregon Health Plan and Food Stamps. Others required childcare assistance or had to return to TANF for a period of time. Access to these programs is crucial for the well-being of poor families.



# The **Low-wage**Labor Market

### Is Welfare-to-Work Working?

The number one reason that people in our survey exited the TANF or Food Stamps programs was that their incomes became too high—though, in most cases, they were only slightly above the cut-off line. Oregon's mandated raise of the minimum wage, on January 1, 1999, from \$6 to \$6.50 per hour explains many of our respondents' modestly increased income levels during the study period. In addition, the boom economy of the late 1990s led to an expansion in low-wage positions in the service and clerical sectors. This trend is predicted to continue.

During the period of our study, the economy was more vibrant and low-wage work more plentiful than it is today. As stated earlier, we found that nearly 80 percent of those employed worked more than thirty hours per week. More than half worked fulltime. Even with this regular work, half of the families had incomes that fell below federal policy guidelines.

These numbers indicate that a major problem for poor families is not an unwillingness to work, but rather a lack of jobs that pay a living wage.

Despite good economic conditions in the country during the late 1990s, low-wage positions in retail, the service sector, and clerical positions made up the bulk of job opportunities for respondents. Benefits packages sometimes were offered, but they were often unusable or incomplete. When sick leave was available, it was frequently without pay. Those respondents who did get paid sick days as part of their work contracts (33 percent) were sometimes afraid to risk their jobs by taking the time they needed.

Health insurance was available to 40 percent of our employed respondents, though the premium required was unaffordable to many. Insurance was available sporadically to 19 percent of our employed respondents, while 41 percent of those working had no access to job-related insurance at all. Rare indeed was a benefits package that included the critical

Too often, respondents told us, the lack support for minimum-wage employees during illness, childcare difficulties, or job transitions plunged them into a sense of hopelessness about their economic fate. elements of paid sick leave and affordable health care coverage.

Low-wage workers, such as caretakers for the elderly, assembly-line manufacturers, and hotel housekeepers, often labor under conditions that are physically taxing. Many of our 350 respondents who were employed in the service, caretaking, and clerical sectors said they received only limited training, along with erratic schedules that caused difficulties with their family lives. In general, they fore-

saw little or no chance of advancement within their workplaces.

Without outside training or further education, an office assistant or receptionist has little opportunity to move up. Positions in fast food restaurants, daycare centers, and shipping warehouses offer so few avenues for advancement, employees became frustrated and disheartened.

Lela Barnes, a white woman in her late twenties with two children, found out for herself



how difficult it was to find support in the system for seeking a decent-paying job. A TANF leaver with only twenty-five credits remaining for a bachelor's degree in psychology, Barnes believed she was qualified for a well-paying position.

But living in a rural area with her fiancé — who worked on a large farm — Barnes was informed that, as part of the JOBS program, she could not be selective about her employment. In fact, she was told she had to find a job within thirty days or the state agency would

### Occupations of Respondents at First Phone Survey

#### **Occupation Type Number Who Specified** Occupation (out of 629) Clerical 127 (cashier, receptionist, hostess, office assistant, customer service, secretary, bank teller) Blue collar 114 (manufacturing, auto mechanic, trucker, carpenter, yard maintenance) Medical or care-taking 84 (elder care, disabled care, medical care, or other patient contact) Food services 66 (server, bar tender, deli worker, cook, dishwasher) Managerial 51 (office manager, store manager, supervisor) Retail Sales 40 26 Education (teacher's aide, library assistant, preschool teacher, trainer) Childcare provider 25 25 Agriculture (packer, tree planter, ranch hand) 22 (housekeepers, janitors) Professional/technical 14 (lab technologist, artist, craftsperson) White collar 13 (loan officer, account executive, insurance agent, controller, tax auditor, draftsman, legal assistant) Personal services 11 (hair stylist, manicurist) Other human services 7 (housing advocate, family resource manager) Small business owner

#### More Jobs, Less Benefits

According to a study of job gaps in the Northwest,\* Oregon experienced an extended period of job growth during the 1990s.

\*Northwest Policy Center, Northwest Federation of Community Organizations, and Oregon Action, "Searching for Work that Pays, 2001," 2001.

Sectors that experienced the most growth will keep expanding, including jobs in the service industry, helpers and laborers, and clerical work - jobs that usually offer low wages with little or no access to benefits.

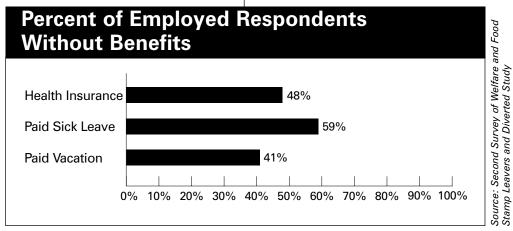
find one for her, most likely in a minimumwage service position. If she refused to work at that job, all benefits would be stopped.

Finishing her education was not an option under the rules of the system. "I was horrified," Barnes said. "I mean, I have three years of college education. To go to work for Burger King is horrifying to me. They would rather have somebody work a minimum-wage job and bust their butts for forty hours a week and barely survive than to help them get a decent job and not have to worry about going on the system again."

Susan Wells, also a TANF leaver and the mother of two daughters, was lucky to have had a different experience. When she entered the job skills program, Wells had extremely limited experience in the paid labor force but was given job training in an AFS branch office. Eight months of supported work experience led to a temporary position at AFS, which offered no benefits. Though she struggled through this period with no health insurance or Food Stamps, Wells eventually was hired as a fulltime employee.

At our concluding interview, she was making a decent salary, had benefits including health insurance, and was a member of a union. Wells attributes her success, in part, to her highly supportive caseworker — a woman willing to mentor and advocate for Wells as she got through her training. "They were great," Wells said of the AFS workers in general. "They were the ones that gave me inspiration and helped me to define skills I didn't know I had."

Unfortunately, this success story ended months after our study ended, when serious health problems forced Wells to leave her job.



#### What is a Good Job?

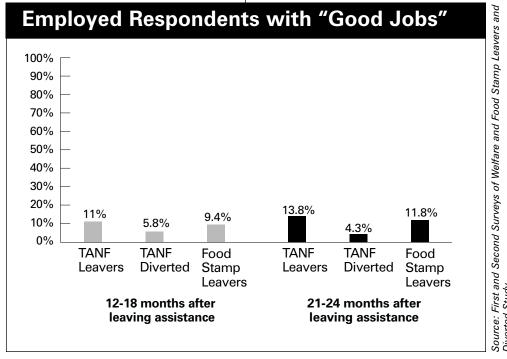
A "good job" has traditionally been defined as one that is fulltime, stable, pays a wage that can sustain a family, and has good benefits. For the purposes of our study, we defined a "good job" as one that was at least thirty-five hours per week; had take-home earnings over \$1,200 a month (about the poverty level for a three-person family); had predictable shifts and sick leave; and offered some paid vacation and health insurance.

During our first contact with respondents, we found that only 11 percent of the TANF leavers, 5.8 percent of the TANF diverted, and 9.4 percent of the Food Stamp leavers held good jobs. Six months later, there was little change in these statistics.

#### Will Job Prospects for **Former Recipients Improve?**

While the workers we surveyed experienced relatively few challenges finding low-wage jobs, moving up to a better paying position proved difficult. The kind of work they were doing when we interviewed them was, for the most part, similar to the kind of work they predicted they'd be doing in the future. The reality of leaving the low-wage sector and climbing a ladder of economic mobility is slim without access to income supports, higher education, or specialized training.

Viola Prince, an African American woman in her early thirties who has four young children, is one respondent who typically earned more than \$1,200 per month. Prince is self-employed, providing childcare in her home. She chose this occupation largely because she wanted to have her children with her during the day.



Prince powerfully illustrates one irony associated with welfare restructuring: She is not supported under the system to stay home and care for her own four children, but the state subsidizes her to take care of children from other families. Prince's position is also indicative of the "Catch-22" in which many low-income families find themselves: Because she is self-employed, AFS can not financially support her in taking computer classes or training courses that could lead eventually to a betterpaying job.

Despite an income higher than most former recipients we spoke to, Prince's job and her pursuit of financial stability were a daily struggle. Income level alone does not present a true picture of how Prince's family is faring, given the myriad demands on that

#### **Earning a Living Wage**

The Northwest Policy Center has formulated measurements for defining a livingwage job or "work that pays," using a much higher wage level than the federal poverty guidelines. In their 2001 Job Gap Study, the center identified a "living wage" as a one that allows families to meet basic needs and that "provides them some ability to deal with emergencies and plan ahead." The study explained, "It is not a poverty wage."

The center took a wide array of living costs into account, including housing, food, healthcare, childcare, transportation, tax burdens, and even the possibility of accumulating a basic savings. By their calculations, the current state minimum wage of \$6.50 is less than 60 percent of a living wage for a single adult, and less than 35 percent of a living wage for an adult with two children.

income. For a family of five, Prince's income is still below the federal poverty line, and she receives no child support from the children's fathers. Neither can Prince's income level convey other pressures — the conditions of her work, her erratic schedule, her lack of benefits, and the lack of support for the work she does to care for her own children and household.

Prince's earnings, in actuality, are quite inconsistent. Her wages fluctuate dramatically because they are based on a state reimbursement rate of \$2.12 per hour paid for each child in her care (excepting her own). Because the bulk of Prince's clients are low-income, she often has to face the difficulty of collecting payments from people with meager resources. It is not unusual for Prince to work sixteenhour days, with children arriving before 7 a.m. and leaving after 10 p.m. Though the state pays Prince to care for children from low-income families, she works without health insurance, paid sick leave, or job security.

Even though Prince opted to spend time with her children at home, rather than take a better paying job with more consistent hours, she feels she is cheating her family. "How much time can I give them if I am with other people's kids?" she wondered. "I may see them, but it's different when you're working and your kids are there than it is if you're home and it's just you and your kids."

Ellen Martinez certainly does not hold a good job but struggles daily to maintain stability for herself and her four-year-old daughter. A mixed-race woman in her mid-twenties, Martinez expressed dismay over her inability to improve her job prospects.

With a high school education, she found a state job as an in-home health-care provider for a woman with a chronic, debilitating illness. She kept this job for two years, worked at least thirty-five hours per week, but earned only \$7.94 per hour and received no benefits. Her one significant raise was triggered by the upward shift in the minimum wage.

"I just wish some of the people from the state would come in and look to see what we do," Martinez told us. "Maybe they would feel that these people deserve a little higher pay. Maybe let them work one day.... Maybe then they would know."

Martinez knows the only way to really improve her chances of getting a "good job" is to obtain a license to provide more advanced health-care services. However, she has been unable to take time off or leave her current position to go through the training. And she lacks the extra money to pay for the course.

Donna Murphy, a white woman in her late twenties with an elementary-school-aged child, once felt a similar frustration over the lack of support for finding a better job. Working mainly in group homes and special vocational programs, Murphy earned poor wages and had an erratic schedule.

She recalled that looking for better work was stressful: "It was frightening because I had a fulltime job and knew how much I was making. It was the same every day and I hated it. I didn't know where my income was going to come from but I couldn't do this anymore. There was no room for advancement. It was terrible."

However, Murphy eventually was able to get another job. When we spoke to her, she had worked for three years as an educational aid for her local school district — at first as a substitute with unpredictable wages, then in a more long-term substitute position, and finally as a permanent employee. Though she paid a high price to gain this position, Murphy felt the years of self-imposed training were worth it. The educational aid job, which is unionized, offers security and decent working conditions,

as well as opportunities for ongoing education and training. It's a "good job."

Murphy told us that she wished welfare "reform" was geared more toward helping recipients gain the skills they need for sustainable jobs: "It's important to know there's a light at the end of the tunnel and that no, you don't have to work a six-dollar-an-hour job. You can get a little education and have a better job, a better life for your kids."

### What Makes a Good Job for Single Parents?

The majority of respondents in our study were heads of single-parent households — 81 percent of those who had left TANF, 67 percent of those who were diverted from TANF, and 62

### The Benefits of Union Work

Respondents to our survey who held jobs covered by a union contract reported the highest level of satisfaction with their opportunities for pay raises and promotions. Two-thirds of those in union jobs, compared to half of those in other jobs, reported satisfaction with opportunities for wages or job mobility.

Union workers in Oregon have consistently higher wages and benefits. According to an Oregon Center for Public Policy report,\* the wages of workers belonging to unions (in 1997) were 15 percent higher than non-union workers'

\*J. Thompson and M. Leachman, "Prosperity in Perspective: The State of Working Oregon," Oregon Center for Public Policy, 2000, p. 30.

wages, even after taking work experience, education, region, industry, occupation, and marital status into account.

## The kinds of jobs available to low-income parents often create a terrible bind. Precious few low-wage jobs offer benefits or allow workers the flexibility to meet family needs.

percent of those who had left the Food Stamp Program were single parents. Most were single mothers.

The question of what makes a good job for these single parents is a difficult one, especially since they have the additional responsibilities of home and family care. Most single parents reported difficulties balancing work with their children's needs. And they voiced frustration that a significant portion of the wages from their ill-paying jobs were going to pay childcare providers.

Besides decent pay and benefits, single mothers — and, in a few instances, fathers — also need a certain level of flexibility to take care of their dependent children. The kinds of jobs available to low-income parents often create a terrible bind. Precious few low-wage jobs offer benefits or allow workers the flexibility to meet family needs. When positions — teacher aide, for instance — do offer flexibility around daycare, sick children, and school functions, single parents often seek out that type of employment. Better paying jobs then become difficult to find and keep, because more responsibility and increased pay often mean less latitude around children's needs.

Overall, the balance between work outside the home and the enormous responsibility of caring for a family is overlooked in the welfare system. There is little recognition of the unpaid labor necessary in maintaining a family and household, or of the time such work takes. "I really want to get out and better myself and get a better job," TANF leaver Pamela Stewart told us. "But either that's going to come with more school or with lots of time. The time is what I don't have. I don't have the freedom to go do interviews, to go fill out applications."

Like many we interviewed, Stewart—the mother of two toddlers—spent every waking hour juggling her low-income job and her family's needs. And while she was determined to provide financially for them, she also wanted to preserve a relationship with her children. "If I had the opportunity, I'd be home more with my kids than I am now," she said. "I would like to be more involved in their lives. I would certainly like to have the choice."

However, we discovered that choice is elusive for people on the edge. Sitting with women and men in their own homes, or discussing their hopes and frustrations over the phone, we could discount the myth that low-income people use the system to avoid work. Almost uniformly, the people we spoke to want to make a living and yearn for the sense of fulfillment that comes from meaningful work. Yet, many find the system does not allow a pursuit of education and training; others have serious health problems and a lack of health insurance; many struggle to create deep and lasting bonds with their children, particularly in light of the limited time they have to spend with them.

Teresa Pena, a thirty-five-year-old Hispanic woman, is typical of many whom we interviewed. Her low-wage job in a nursing home, with unpredictable shifts and high physical demands, was the only position she could find to support her family. When Pena became pregnant with her second child, she worked into the eighth month. And because she was offered no maternity leave benefits, she returned to AFS for temporary help to get her family through the brief period when she could not work.

"Just to help me out for the month until I could go back to work," she explained. "My rent was due, past due already a month, and the bills were piling up, shut-off notices were about to come, and food was shy."

Pena did not receive assistance. She reported that the process of reapplication was complicated and lengthy at a time when she was already overwhelmed. Thus, her family's situation quickly went from bad to worse. She returned to work soon after the cesarean-section birth of her child, against medical advice. The family was desperate for income and her employer would not hold the position open for any length of time while Pena cared for her infant. Once back on the job, her low-wage salary put the family over the line to qualify for the Oregon Health Plan, though her salary was too low to allow her to purchase the monthly insurance premium her job offered.

Pena and her baby suddenly had no health benefits. She was able to cover her ten-year-old daughter's medical needs through child Social Security benefits. Though Pena's partner lives with her and the children, a serious health condition prevents him from contributing financially and, in fact, adds to the family's debts, as he also lacks insurance coverage.

Like many mothers with whom we spoke, Pena expressed deep frustration at the lack of help offered through the welfare system: "What I really needed help with was housing and they didn't give me any opportunity or help to do that. I'm almost on the street, but because I wasn't on the street they didn't help me."

She stressed that just a few months of help while she was on maternity leave would have vastly benefited the stability of her family: "I had a job, I just couldn't work at that time. You still have expenses every day, living expenses that you can't come up with because you're on your back. If they could help out people like that temporarily, it would be a big plus."

### The Work of **Raising Children**

#### Who Has Problems with Childcare?

Childcare — whether it's provided within or beyond the family unit — is crucial, but good childcare can be difficult to obtain. Our surveys and in-depth interviews suggest that the obstacles families face in finding good childcare are more systematic than individual, and not easily resolvable. Material disadvantages and working conditions plainly limit poor families' options in this arena.

More than one-third of our sample reported one or more problems with childcare at both surveys — most commonly: cost, the scarcity of high-quality childcare, trouble with current arrangements, and transportation to and from. At the time of the second survey, 50 percent of respondents with children under six years of age reported problems with childcare. The fact that the percentage with problems changed little over the course of the study indicates that, for our sample, childcare problems are ongoing rather than temporary.

During in-depth interviews, we learned that one-third of those with children under age twelve have significant problems meshing childcare, work, and transportation. Because respondents could choose more than one

#### **Childcare Problems for Working Parents**

	First Survey	Second Survey
Childcare issues		
Cost	25%	22%
Transportation to and from	8%	13%
Locating high-quality care	25%	25%
Trouble with childcare	15%	18%
Total respondents with one or more childcare problem	38%	36%
Respondents with children six years or younger reporting one or more childcare problem		51%

Source: First and Second Surveys of Welfare and Food Stamp Leavers and Diverted Study

childcare problem, these percentages combine those with one and those with multiple childcare difficulties. However, our in-depth interviews left no doubt that childcare problems were pervasive and persistent.

Many respondents described arrangements that were complex, precarious, and took a good deal of coordination. Though they reported that childcare was manageable for them, a great many experienced stress in maintaining it day to day. Parents with erratic work schedules rely on others to get their kids to and from daycare. Some are forced to spend nights away from their children, as that is the only way to work around tight schedules.

### How Important is Childcare Assistance?

Childcare subsidies are a very important resource for poor families. More than one-third of all respondents used the Employment Related Day Care (ERDC) program at some point during the two years we followed them, including 46 percent of TANF leavers, 35 percent of TANF diverted, and 34 percent of Food Stamp recipients. Given that so many families say that childcare costs are a problem, why do only one-third use the subsidy program?

First, we found that many families stopped using the program before their need for it ended. This is often a result of a dramatic increase in the co-payment required of families when their income rises even modestly. Once the co-payment becomes unaffordable, families stop using the ERDC program, often because the high co-payment means a subsidy so low that it is not worth the paperwork requirements. As a consequence, parents may be forced to change their childcare arrangements to reduce costs, often sacrificing quality for affordability.

For example, Jenny Nall lost her ERDC when she received a small pay raise. But the raise did not compensate for the additional childcare costs. Nall then had to pull her son from what she believed was excellent center-based care and had to rely on her mother to provide childcare instead. Nall deeply regretted this. Not only did she miss the quality of care her son had received, but she and her mother began arguing over how to best raise the child.

Andrea Watson met with bureaucratic roadblocks when she tried to restart her childcare subsidy after a maternity leave. It took two months and numerous trips to the AFS branch office to reinstate her childcare payment. In the meantime, her children, her finances, and her job all suffered.

Many respondents go to a great deal of trouble to find childcare situations that meet their standards for quality and safety. But far too many struggle with prohibitive costs. Lydia Mendez, for example, decided to transfer her daughter into more expensive care when she realized the girl was not being carefully watched. But the result was a terrible strain on the family's finances.

Others are faced with such limited resources they have to rely almost exclusively on unpaid care by relatives or friends. This helps explain why the average childcare costs among the families we studied were relatively low: two-thirds of those with children under age twelve spent \$100 or less per month on childcare.

Childcare by family members is sometimes good care, yet for many in our study it represented the only option they could afford. When relatives or friends provide unreimbursed care, they too can become overburdened and suffer financially — something we saw not infrequently. Moreover, respondents often expressed concerns about the quality of care provided by relatives or friends, even though they rarely voiced this concern directly to the caregiver who was, after all, doing them a "favor."

Childcare assistance is a very important support for low-income families. But program eligibility and reimbursement policies often work against use of the program by the families that most need help. Policy makers need to realize that relatively low usage rates of these subsidies do not signal a lack of need as much as indicate problems that changes in eligibility and reimbursement could resolve.

### Is Daycare the Only Solution?

Many of the parents we spoke to expressed deep concerns over the amount of time they spend away from their children. "When I work nights it's hard," said Sally Reid, the mother of three teenagers who often had to put in overtime hours to make ends meet. "They get lonely and a bit worn down. They get tired of being grown up, basically, is what they are when I'm gone. Every night you go to bed and think of the hundred things you could have done better."

Reid was one of many who endure a welfare policy that denies poor mothers the choice of when to prioritize bread-winning over nurturing duties in their family's lifecycle.

Respondents (mostly women) with access to additional resources — including financial assistance from a partner or reliable child support — were better able to afford regular, quality childcare services and/or were able to spend more time with their children. They reported that their kids were less angry, did better in school, and had healthier relationships.

For instance, Alicia Glenholme, a married white mother of two preschool-age children, provided for a portion of the household's income with part-time teaching work. Because she did not bear sole responsibility for the

family's finances, she felt she was better able to meet her children's emotional needs:

"When I do work five days a week, my kids ...I just notice a big change in them. They're real clingy and whiny and fighting with each other. I've had some days where I walk out the door, and especially my little one doesn't want me to go and is crying and wants mommy and gives me about ten hugs. That's the clue to me that it's too much."

Glenholme is more able to negotiate a flexible work schedule than most of the women we spoke to, particularly because she has a college degree.

Linda Agnaci, a mother of three in her early forties, is another story. Agnaci worked parttime in order to have adequate hours for her children's needs and also to take classes at a community college. But even though she received regular child support, Agnaci quickly sunk into debt from not working fulltime. She finally resorted to delivering newspapers at 2:00 a.m. with one of her sons to bring in an additional \$400 per month. "All I can think about it is, okay, we need the money, and this is the only time of day that I can work and still be home and go to school," she explained.

At last contact, Agnaci's job fluctuated between part-time and fulltime, yielding Agnaci an average of \$950 per month. After borrowing hundreds of dollars from her mother each month in order to get by, she finally found a job as a receptionist. After becoming increasingly discouraged with the impossibility of making ends meet while she pursued an education, Agnaci quit school.

Mothers like Agnaci typically are consigned to lower-wage positions with little opportunity for advancement due to family demands. It's not unusual for women to turn down better paying jobs that would take them away from their families. And it's typical for mothers to Under today's welfare, the rules dictate that poor mothers do not get to make the choice to stay home to raise their young children, while many higher-income women can and do make that choice, especially when they have infants.

accept certain types of employment—such as housecleaning, elder care, or childcare—because these jobs offer a bit of flexibility. Some mothers we spoke to resorted to night jobs so they could work while their children slept, even though this pattern often resulted in mental and physical exhaustion.

Tamara Ryan, an African American mother of four, works twelve-hour night shifts over the weekend so she can put in a week's work in three days and, thus, have more time to be at home. Even though it would be less taxing to work on weekdays, she said she can't bear to do that to her children. "I'd never make the parent/teacher meetings, the conferences," she said. "I'd never make any of those."

Lydia Mendez, a Hispanic woman with two children, expressed similar sentiments about her night job. "I want to be here when they go to school and when they get home," she said—even if that means adding physical exhaustion to her load of not-enough-money, lack of healthcare, and substandard housing.

### Why Can't Poor Mothers Care for their Own Children?

Some respondents were troubled by the irony of putting their children into daycare, where caregivers earn low wages, just so they could go off to low-wage work. Many felt it would be better for the children to be home with their mothers.

One of the most troubling welfare restructuring policies for our respondents is the Oregon rule that forces women to enter the workforce, or pursue work activities, when their new babies turn three months. "I didn't want to do it," Pamela Stewart said of leaving her infant with a sitter when she returned to her lowwage job. "I wasn't ready to go. I wanted to stay with my baby."

Stewart and other respondents expressed a deep dissatisfaction with a policy that deprives infants of their mothers' care. They urge a change in welfare regulations to allow mothers to spend their child's first, crucial year at home.

"I don't think you should have to go back to work that early, because kids need you beyond that," said Suzanne Mueller. "When it takes away from the child, I think that's too much."

While single mothers we spoke with acknowledge that they have both bread-winning and care-taking responsibilities, they believe a welfare system that gives them more say in balancing care-taking and employment will ultimately allow them to better meet the needs of their children.

# Non-employment and Unemployment

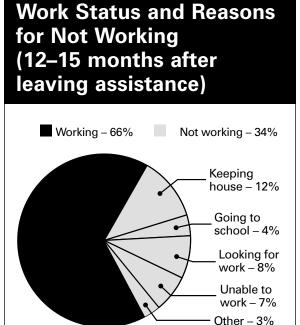
When we last spoke to her, Margaret Lowry, a mother of a two-year-old daughter, was about to begin a thirty-hour-per-week, minimum-wage job at a retail store. Shortly after the birth of her child (when we first met her), she had found herself in a situation in which it was almost impossible to work: She discovered her mother, who has a chronic disease, in her apartment unconscious and near death. At that instant, Lowry was swept into the full-time and extremely strenuous position of caring for both her infant and her ailing mother. It was a time in her life that she couldn't possibly also have taken on a job.

Although Lowry was able to receive help in the form of cash assistance, because of a sympathetic caseworker, there is no built-in safeguard under welfare restructuring for people who deal with the necessity of non-employment.

Though the majority of our respondents earn an income through employment, about one-third of those we spoke to during our first tracking did not work outside the home. Some were seeking employment, but others—for a variety of reasons—could not work.

Five percent of our sample classified themselves as unable to work due to a disability. Based on our in-depth interviews, this small number is not representative of how many respondents actually suffer from debilitating illnesses and injuries. Others struggle with childcare difficulties or the lack of transportation. Some make the decision to go to school or pursue a training program. Others opt to stay home and tend their children, though this frequently leads to considerable economic hardship.

Many of those who had jobs when we interviewed them felt no certainty about staying employed, expecting that they would, at some point, face unemployment. We found little job security among people we interviewed, but rather a sense of being trapped in a pattern of horizontal job mobility.



Source: First and Second Surveys of Welfare and Food Stamp Leavers and Diverted Study

Employees in the low-wage sector are plagued by uncertainty. It's not unusual for businesses to cut back on positions suddenly or to dismiss workers for the slightest cause—one too many days away with a sick child or hours missed because of an unreliable car.

### Do Employers Care about the Lives of Low-wage Workers?

Sometimes, workers get to the point where they realize that the low wages they're making are so inadequate, they have to seek another job. Respondents said the low-wage working life is an unpredictable, bumpy road of being employed one day and out of work the next.

Elana Heiser powerfully illustrates this point. A divorced woman of mixed race in her thirties — and the mother of five children (some of whom live with their fathers) — Heiser was engaged in a painful custody battle for several years. Even at the height of the legal complications, she was told by her AFS case manager that she had to find a job.

"They're so wrapped up in their policies that they don't look at the individual," Heiser said. She maintains that she and her family would have achieved a stronger sense of stability if she had been able deal with crises before being forced to work.

But Heiser did go to work. And just about every job she found was temporary. She either

#### Top 15 Barriers to Getting and/or Keeping a Job

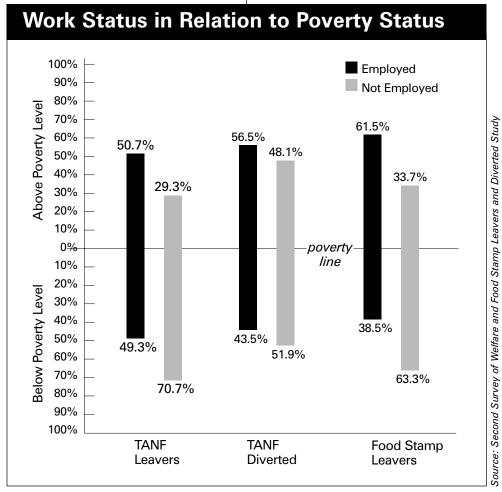
Rank Order	Employed	(130/)	Not Employed	/200/ \
<u>'</u>	Available jobs have low pay	(13%)	Own health	(20%)
2	Transportation problems	(11%)	Transportation problems	(11%)
3	Cost of child care	(9%)	Lack of training, skills	(11%)
4	Lack of training, skills	(8%)	Permanent disability	(9%)
5	Own health	(8%)	Other barriers	(9%)
6	Can't find quality child care	(7%)	Pregnancy	(6%)
7	Jobs have irregular hours	(6%)	Cost of child care	(6%)
8	No jobs available	(5%)	Can't find quality child care	(6%)
9	Other barriers	(3.5%)	Available jobs have low pay	(5%)
10	Jobs available don't have benefits	(3%)	Being in school	(5%)
11	Trouble with child care	(3%)	Jobs have irregular hours	(4%)
12	Pregnancy	(1%)	No jobs available	(3%)
13	Domestic violence	(1%)	No adequate place to live	(2%)
14	Being in school	(<1%)	Trouble with child care	(2%)
15	Permanent disability	(<1%)	Jobs available don't have benefits	(3%)

was fired or left the position by mutual consent, because of the constant interference caused by court dates, calls from attorneys, and the like. Her family life grew increasingly unstable as Heiser was financially and emotionally pummeled, and she found herself unable to maintain a steady course for herself and her children.

After her legal situation calmed down, Heiser sought a job that would truly get her back on her feet. But her AFS case manager pressured her to quickly secure employment, no matter what it was. Heiser argued that it was better to remain unemployed for a few weeks or months so she could hold out for a decent job,

one with a good salary, benefits, and opportunities for advancement. "I really don't want a job I'm not going to be happy at," she said during her second in-depth interview. "It doesn't work for me to go out and get a job, a run-of-the-mill job and then get back on assistance in a few months."

To push Heiser and others like her into jobs before their lives are stable enough for good employment is to court disaster and perpetuate hardship. The frequent bouts of non-employment and unemployment experienced by those we spoke to, once again, reveals the need for stable, living-wage jobs that offer some hope for advancement.



Note: Poverty status measured in relation to "last month's family income," Second Survey

### Unemployment On the Rise (While Assistance Falls)

\*Statistics cited from the Oregon Labor Market Information System, Oregon Employment Department. As this report went to press, Oregon's unemployment rate became the highest in the nation, reaching 8 percent as of January 2002.\*

Unemployment Insurance is often inadequate or unavailable to workers in the lowwage labor sector, because they have not been in the workforce long enough or because they are part-time workers. Welfare restructuring has greatly restricted the ability of unemployed workers to receive immediate assistance.

### What Happens When People Who Are Poor Get Sick?

When asked to identify the primary barrier to work, 20 percent of those not employed at our first survey said illness or injury had kept them from getting or keeping a job. Eight percent of those who were employed told us their own health challenges made job security precarious. More than one third of the respondents in our in-depth sample reported experiencing serious disabilities and/or illnesses. Half of this group were unable to work or were severely limited by their conditions.

It's no surprise that poverty affects poor health. The lack of wholesome food and regular meals is a major deterrent to vitality, as is substandard housing, persistent fatigue, stress associated with poor-quality childcare and bad jobs, and anxiety over how to make ends meet.

Those who experience injury on the job, or who come down with a serious illness or disease, often are mired in poor health for years. Low-

income families have few opportunities for sustained and careful healing. Many are barely hanging on to the Oregon Health Plan, while others live with no health insurance at all.

Sally Arnold, a divorced mother of three children, is perhaps the most striking example of the challenges those with poor health face under the welfare system. Arnold, who died of cancer during the course of our study, had sought aid from welfare because her illness so threatened her family's financial stability. Her chemotherapy treatments, hospital stays, and surgeries caused major disruptions in her employment—she was employed in clerical work, accounting, and later manufacturing. Twice, she was asked to resign by employers who could not manage with her frequent absences. Even when she found a more secure and supportive job, her wages were too low to sustain her family. At one point when her income did rise to a more reasonable level, she no longer qualified for much needed Food Stamps.

People such as Arnold who are seriously ill face overwhelming difficulties in finding and keep-

# Types of Health Insurance Coverage Among Respondents Oregon Health Plan/ Medicare None

32%

Source: Second Survey of Welfare and Food Stamp Leavers and Diverted Study

Don't know <1%

Other

### Although caring for ill or hurt family members has high demands, it is often not an acceptable activity under welfare restructuring guidelines.

ing a job. And yet, if they don't find employment, they are often forced to live in poverty.

For instance, Irene Miller, a woman in her early forties who has raised three children, was plagued with health problems during our study. Since leaving TANF, she had undergone two major surgeries related to a chronic pulmonary condition. She lives in constant pain and is easily winded. She suffers from depression, as well. Miller, whose main preoccupation was trying to minimize her pain, could not maintain any kind of regular work schedule. Yet, when we spoke to her, she hadn't been able to receive Social Security disability benefits and she was cut off from TANF cash assistance, because her youngest child had recently turned eighteen. Her situation was very bleak.

Valerie Peters, a thirty-six-year-old woman with teenage children, was diagnosed with diabetes around the time of our interviews. Unable to seek work because of serious health problems, Peters, too, lost TANF cash assistance and, like Miller, has not been able to receive Social Security disability payments.

Freda Perez, who lost her eligibility for Food Stamps, had to undergo major surgery because of a central nervous system condition. Continuing health problems after the surgery made it impossible for Perez to return to the taxing physical work she had done for many years. She and her husband, who was also disabled, can no longer receive TANF cash assistance, because their children are over eighteen—even though at least one child and one grandchild still live in their home—

and have to rely on relatives for small bits of financial help.

Others we interviewed were the only caretakers available for ill or hurt family members. Although this type of care has high demands, it is often not an acceptable activity under welfare restructuring guidelines.

Lois Taylor, for instance, was the primary caretaker for her ill mother. Taylor had to work a fulltime night shift so she could care for her mother during the day. Even while she was at work, Taylor was on-call for emergencies concerning her mother, a situation that sporadically caused her to lose hours at work. Stressed, exhausted, and lacking resources, Taylor lived in constant anxiety that her conflicting family obligations might cause her to lose her job at any moment.

# The **Demographics** of Poverty

#### Who's Poor in Oregon?

The population in Oregon is predominately white, a fact reflected in the demographics of our study: 82 percent of our respondents were white. Clearly, people of color involved in the study—7 percent of whom were Hispanic, 4 percent African-American, 3 percent American Indian, 2 percent mixed race, and 1 percent Asian-American—have issues related to race that create additional challenges for their families as they struggle to move out of poverty

During our study we found that some respondents were consigned to agricultural, housekeeping, or other physically demanding work due to language barriers. For instance, Lydia Mendez, a forty-four-year-old Hispanic woman with two young children, as well as an older daughter and grandchildren, speaks Spanish and limited English. She lacks a high school degree but does have a computer certification. Her lack of English-language skills, however, kept her from getting a job in the computer industry. Since moving to Oregon, Mendez has been stuck in low-wage jobs in canneries or in agricultural fields that require her to stand for hours and perform repetitive tasks.

Compared with whites, Latino workers are the most disadvantaged in terms of wages.

#### **Poverty and Race**

Nationwide, the incidence of poverty is greater among families of color. According to the Northwest Job Gap Study,\* people of color who are looking for work are more likely to be unemployed or marginally employed.

In August 2001, the Oregon Center for Public Policy released a report\*\* on economic disparities across race in Multnomah County, the most populous county in the state. The report concludes: "Blacks and Latinos together represent about 23 percent of the total workforce in the state, but 34 percent of the workforce earning less than a poverty-level wage."

Workers of color in Oregon tend to be concentrated in industries paying lower wages and offering contingent work. The OCPP report cites some key reasons for this—language barriers, education differences, job segregation, and job and wage discrimination. Underlying all these issues is the legacy

of historic racism in Oregon, along with ongoing patterns of racial discrimination.

\*Northwest Job Gap Study, "Searching for Work that Pays," 2001.

\*\*Leachman, et al., "What Color is Your Paycheck? Disparities in Annual Pay Between White and Minority Workers Living in Multnomah County," Oregon Center for Public Policy (August 2001). Hispanic respondents in our study stand out statistically as the most disadvantaged, when we compare their household incomes to the poverty level. Compared with whites and other respondents of color, Hispanic families were much more likely to report incomes below the poverty line.

According to 2000 Census data, 7.4 percent of Oregon residents were born outside the United States (mainly arriving from Mexico,

\*M. Leachman, et al,
"Improving the
TANF Program for
Legal Immigrants:
Recommendations
based on the
Oregon experience,"
Oregon Center for
Public Policy, 2002,
p. 1.

other Latin American countries, Asian countries, Russia, or European countries). Non-citizen immigrants account for 4.9 percent of Oregon's population, and are more likely to be employed in low-wage work or to be living at or below the poverty line.\*

Immigrant children, or children born in the United States who live in households with non-citizen relatives, are more vulnerable to poverty as well. Language is a considerable barrier for many immigrants, often narrowing their job options and limiting their ability to find adequate housing, health care, and other

"Greater fluency in English results in higher earnings. Those workers living in Multnomah County who reported speaking English 'well' or 'very well' earn about \$22,000 in an average year, while workers who speak English 'not well' or 'not at all' earn just \$14,000. Even those bilingual and multilingual workers who speak English well, though, do not earn as much as workers who speak only English."

 Leachman, et al., "What Color is Your Paycheck? Disparities in Annual Pay Between White and Minority Workers Living in Multnomah County," Oregon Center for Public Policy, 2001 "Many Hispanic workers, especially those with limited English abilities and less than high school educations, can only find jobs where their co-workers don't speak English and/or where there are very limited opportunities for advancement. This segregation of the worker is often associated with little or no on-the-job training that would prepare workers for better jobs.... Most jobs in agriculture, primary materials processing (especially agricultural products), hotels, fast food outlets, restaurants ... domestic laborers, to name a few, have such limitations."

— M. McGlade, & M. Dahlstrom, "Salir Adelante: A Needs Assessment of the Hispanic Community in Multnomah County," Latino Network, 2001, p. 14

resources. The actual status of the state's immigrant population is difficult to determine, when so many undocumented residents are not represented in official data and are not eligible for public supports of any kind.

Under PWORA, immigrant eligibility for TANF and other public assistance programs has been greatly reduced. Oregon is one of twenty-one states that do provide TANF to non-citizen families who are able to qualify. Even so, federal restrictions often keep them from receiving other benefits, such as Food Stamps, Medicaid (the Oregon Health Plan), and Social Security income.

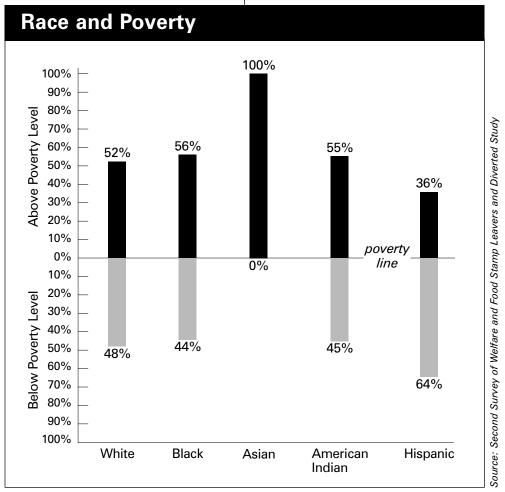
Even if immigrants are eligible, the atmosphere of surveillance and fear that has accompanied both welfare restructuring and immigration reform deter many from seeking much needed resources. The likelihood is high for labor exploitation and hardship within such a marginalized population.

### Does the Low-wage Sector Discriminate?

Patterns of discrimination and segregation in the low-wage sector tend to position minority women at the bottom of the earnings hierarchy. Linda Perkins, an African-American respondent in her late thirties who is raising two children, described experiences that point to institutionalized racism. Although she worked as head housekeeper in the same establishment for sixteen months and had supervisory duties, she made only \$7 per hour with no benefits. Perkins was ambitious and received excellent ratings on her evaluations. Yet, she was stuck with wages that could not possibly support her family.

The exploitation she experienced at the workplace was troubling: If other employees did not show up for work, Perkins was expected to cover for them. If business at the motel slowed down, she was expected to cut her hours. And her schedule was so erratic, she could not make proper arrangements for her children.

Perkins's case is an example of a larger pattern of disproportionate poverty among people of color. While policy makers disagree about the extent to which racial discrimination shapes employment and earnings, the experiences shared by families of color in our study suggest that continued racial discrimination intersects with new welfare policies in ways that disadvantage children of color.



Note: Poverty status measured in relation to "last month's family income," Second Survey

#### Job Segregation by Race

\*Leachman, et al.,
"What Color is
Your Paycheck?
Disparities in
Annual Pay
Between White and
Minority Workers
Living in Multnomah
County," Oregon
Center for Public
Policy, 2001, p.5.

The Oregon Center for Public Policy\* found that African Americans in Oregon are "most likely to work in clerical and non-managerial service occupations." More than 41 percent of all black workers in the state are employed in such low paying-jobs.

Our study also reveals troubling evidence that welfare restructuring is harder on poor women than poor men. Across the low-wage sector, women tend to earn lower wages than men. In fact, women in our study typically earned only 70 percent of what men earned.

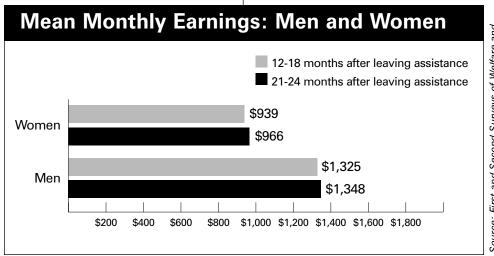
### Does Labor Have a Gender Divide?

While women earn less than men in the labor force, they are expected to take care of many family responsibilities in ways that dramatically affect their work options and choices.

Caring for children and aging parents, cooking, shopping, cleaning—domestic life is overwhelmingly the purview of women. And all that work is invisible to the welfare system, at least it appears to be when one looks at the expectations placed on these individuals by case workers and state policies.

Ivy Jacobs is a disturbing example of how little caring for children seems to be valued under welfare restructuring. A fifty-year-old African-American woman, Jacobs found herself the sole caretaker for her grandson after her daughter disappeared. She receives no child support and, although she receives a small TANF grant for the boy, she herself is not entitled to TANF assistance because she is a grandparent, not a parent. She is sole caretaker with the monumental task of raising her grandchild, even though she recently experienced a small stroke.

At the time of our interview, Jacobs was surviving on a pittance of cash assistance and Food Stamps. Unable to find steady work, she and the boy were living in a noisy, dirty area of town in squalid conditions. Even then, Jacobs did not know how she would pay the rent. Left with few resources, she felt helpless and alone. Clearly, welfare's income support



Source: First and Second Surveys of Welfare and Food Stamp Leavers and Diverted Study Policies that force women into the labor market without ensuring good childcare or adequate income tend also to force women into relationships with men that can be damaging to themselves and their children. For some, having a man to help around the house and with the family income seems like the only route to economic security.

system has a jagged crack in it for families such as Jacob's.

While Jacobs's circumstances are extreme, other women we interviewed faced similar problems. Nearly every woman in our indepth sample voiced concern about the impossibility of balancing duties at home and at work. Some expressed concern about the impact time away was having on their children. Deep fatigue and unrelenting anxiety were taking a toll. "I come home, I'm tired," said Janet Philips. "I've been on my feet all

The Gender Gap

The earnings advantage of men persists when we look at earning differences by gender in both part-time and fulltime jobs. Our sample is similar to the U.S. population as a whole when we consider gender and work. Married women are in the paid labor force at lower proportions than nonmarried women. Married men are more often employed than married women. And overall, women earn about 70 percent of what men do.

Source: "Labor Force Participation Rates by Marital Status, Sex, and Age: 1960 to 1999," Statistical Abstract of the United States, U.S. Census Bureau day. My lower back is killing me. I've still got dinner to make, get us all in the shower and to bed. There's no quality time here."

TANF leaver Janis Woods, a woman in her early twenties, was supported by her caseworker in completing an Associate degree. When we last spoke with her, she was relieved to be placing her child in a better daycare. Since Woods and her husband both have full-time jobs, they were able to afford the higher fees. Even though the cost represents a continual strain for the family, Woods said it is worth it for the peace of mind it gives her concerning her son's care.

### Education, Training, and Job Advancement

### Does "Welfare Reform" Provide a Route Out of Poverty?

Gloria Mason, a young African-American woman, cried the first time she dropped her children—three and four years old—at daycare. Like many mothers, Mason found it wrenching to leave her preschoolers in a stranger's care so she could go to work. "I figured this is life," the twenty-one-year-old told a CSWS interviewer. "This is what being a single mother is all about—working and not seeing your kids half the time."

Mason expressed feelings shared by most of the single mothers who participated in our study: Yes, she would like to stay home and raise her children but understands that, under welfare restructuring, the complicated demands of paid employment come first. An added frustration is the few educational opportunities available that might offer hope for a stronger, more prosperous future.

Mason wants to continue her education, which she sees as the only route out of poverty. However, welfare restructuring does not recognize higher education or "hard-skills" training as legitimate reasons not to work.

Even so, Mason set a goal of earning a college degree, even though the community college courses she took clarified painfully how difficult the road ahead would be. She could not qualify for TANF benefits if she was enrolled in college and not working. Thus, Mason struggled under the multiple roles of sole parent, student, and low-wage earner in a department store job, which didn't quite cover expenses. Mason said she did not want a handout, but she needed support. "It's not truly going to get better unless I complete college," she told the interviewer. "I just don't know where to begin."

### Gender Segregation and Low-wage Jobs

"While many women are moving quickly into jobs, the majority of those jobs are unstable and pay very low wages. This is a result of many welfare recipients' low basic skills and the gender-segregated labor market that distributes women disproportionately to low-paying 'women's jobs.' The tendency for women welfare recipients to find employment in the lowest paying sectors of the labor market is exacerbated by overall labor market trends that show disproportionate growth in the service sector."

—"Working First But Working Poor: The Need for Education and Training Following Welfare Reform," Institute for Women's Policy Research, 2001, p. 5

### Low-wage workers are often stuck with the prospect of a lifetime of horizontal mobility—from one low paying job to the next.

Like Mason, Kim Smith, a woman in her early twenties raising two young children by herself, longs for an education. She wants a chance to improve her family's financial situation and to have a job she looks forward to each day. Though Smith previously earned a scholarship that has allowed her to pursue an Associate degree in health services, she faced daily pressures to make ends meet, surviving only because of Food Stamps, a housing subsidy, and free childcare from her extended family. She did not qualify for TANF because she was pursuing her education, instead of seeking employment.

Then Smith's already tenuous situation quickly unraveled. Tired of scraping by financially, she accepted a job as a cocktail waitress to earn extra funds. Just as Smith was juggling almost more than she could handle, her mother fell acutely ill and could no longer care for Smith's children. Stuck without adequate childcare and not enough money to hire a caregiver, Smith dropped out of school, leaving her with an obligation to repay \$1,800 in educational grants.

During her last interview with us, Smith described a bleak family life. She worked four nights a week at her \$7-per-hour job away from her children, while neighbors or other relatives cared for them. She saw her eldest child only on Sundays, because the child's school schedule kept her away from home during Smith's off-work hours. Smith was chronically sleep deprived, never finding a chance to catch up. And completion of school was a more distant dream than ever. Smith felt as though she'd hit a dead end: In her current

job she has no access to health benefits or paid leave; she has no opportunities for skill development or job advancement of any kind.

"They'll pay for you to work—they'll pay for your daycare so you can work a minimum-wage job for the rest of your life if they chose to," Smith said. "But they won't pay for daycare for a year or two for you to go to school and get a degree so you can get more successful."

Beyond the many stories we heard about blocked access to education and training, we found strong correlations between education and employment and between education and the ability to escape poverty. Those without a high school diploma or with only a high school diploma had lower employment rates. Moreover, poverty rates fell as levels of education rose. More than 80 percent of our respondents without a high school degree had incomes below the poverty line, while 47 percent of those with some college had incomes below the poverty line.

### Why Can't People Who Are Poor Access Education?

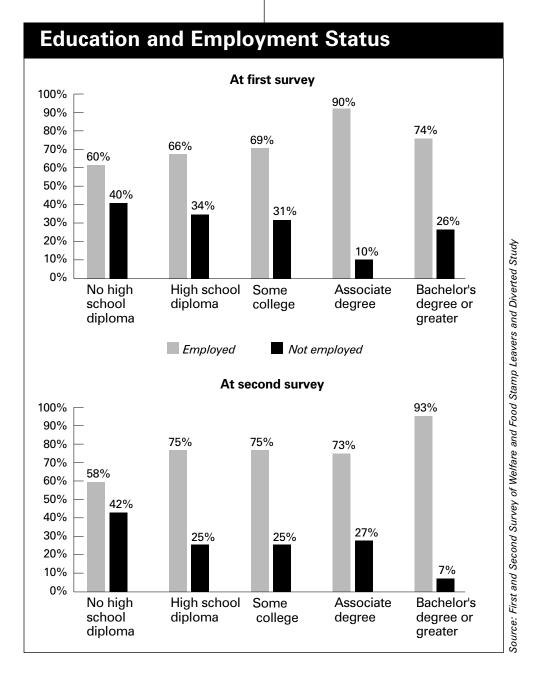
Mason and Smith are only two of hundreds of TANF leavers frustrated over their inability to seek higher or continuing education. In fact, 84 percent of those interviewed in our study desired more education or training to help them pursue higher-wage jobs. One in five respondents lacked even a high school degree or GED. Many of those with a high school degree were motivated to seek further

education as a means of improving their chances to secure better-paying jobs.

The ones who expressed some hope for advancement worked in public-sector jobs, growing private industries, or unionized workplaces. But mothers who held other types of low-wage jobs found that, without specific training or degrees, their jobs offered no upward mobility.

The frustrations of the women and men we interviewed around the lack of access to education and training resources, as well the high cost of education, points to a growing problem in Oregon's low-wage sector: Opportunities to increase one's skill level are too difficult for the working poor to find.

Can former welfare recipients work, care for families, and pursue education or training



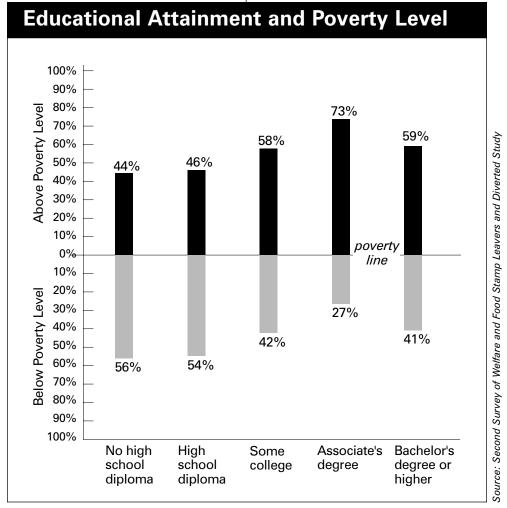
simultaneously? Survey responses from women and men who listed "more education" as a primary goal helped us answer this question.

We discovered that education is an elusive target for low-wage workers. Out of the 756 people we interviewed twice, only fifteen had obtained a high school diploma in the two-year period of the study, even though 20 percent of our respondents lacked this. Others made limited progress toward an educational goal, though very few were able to gain educational skills that would lead to better jobs.

### What Makes Educational Attainment Possible?

One woman who did earn a degree during the time of our study is Janis Woods, a woman in her early twenties with a three-year-old son. Prior to earning her degree, Woods hopped from one low-wage, low-skill job to another. The education she subsequently received—with the support of her welfare caseworker—greatly boosted her family's economic stability.

With an Associate degree in hand, Woods found a permanent job in a state office, where



Note: Includes all three sample groups — TANF leavers and diverted and Food Stamp leavers

she receives regular raises, promotions, and comprehensive benefits. The last time we interviewed Woods, she was attending college night courses to finish a four-year degree. Woods was able to pursue her education because of the support of her caseworker, who allowed her to finish a community college program while receiving TANF. To a great degree, Woods's access to an advanced education has led to a more stable income and better prospects for the future.

Sharon Janey, an African-American woman in her thirties, is an example of someone who found a good deal of stability through a training program. Previously employed in childcare, Janey began taking computer classes at a local community college after work. Even though she lamented the large periods of time away from her son—two days a week they didn't even see each other—she realized that enduring the grueling schedule of fulltime work and night classes paid off.

At our last interview, Janey had just accepted a position with a growing company and was promised benefits, the potential for raises, and opportunities for growth. She even had begun saving for a down payment on a house. Though she voiced no regrets, Janey said she wished she'd received more support for her desire to gain new skills. "How can I be self-sufficient and work at the same time and go to school?" she asked. "I don't know. Unless you do it at night. Well, when do you have time to be with your family?"

Clearly, there is more the system can and must do to move from an emphasis on reducing welfare caseloads to reducing poverty.

# Setting and Meeting the Goal of **Poverty Reduction**

#### Is "Welfare Reform" Reducing Poverty in Oregon?

Oregon's Progress Board, an independent planning and oversight agency created in 1989, reports annually to the state legislature on benchmarks meant to reflect Oregon's goal of poverty reduction. Over the past three years, the Progress Board has assessed many critical benchmarks and noted that poverty rates in Oregon are still too high, especially for children, women raising children on their own, families of color, and the elderly.

In 1999, the Progress Board reported that even fulltime work did not guarantee sufficient income to provide a family's basic needs. In

\*Oregon Progress Board, Achieving the Oregon Shines Vision: The 2001 Benchmark Performance Report, 2001 2001, the board reported that the rate of families at or below the poverty line has remained steady over the past five years, despite the raise in Oregon's minimum wage and a growing economy.\*

Well before these findings were released, Oregon had set a new course on welfare restructuring. The state was the recipient of a federal waiver allowing for changes several years before the federal reform law passed. Thus, Oregon had a system in place before many states. Between 1996 and 1999, the period after reform, Oregon saw a 45 percent reduction in the number of its welfare recipients.

Yet researchers across the state have collected evidence that welfare caseload reduction is not a proxy for poverty reduction, suggesting that much more work needs to be done to reduce economic hardship and enhance child and family well-being.

Rather than assume from statistics that families have achieved stable economic lives, reauthorization presents a challenge to confront the actual conditions of those—employed or not—who have left welfare. Reauthorization of welfare carries with it a significant opportunity to shift the focus of restructuring from welfare caseloads to reducing poverty.

Well-being for low-income families requires living wages, expanded childcare benefits, affordable housing, accessible health care, and training and education that lead to better jobs. Family well-being also requires the time and resources to care for one's family.

Low-wage work may never lead to poverty reduction. While families across income levels experience the high cost of living in a work-first society— a culture that requires parents to make hard choices between their jobs and their children—low-income families feel the strain most acutely.

Today's welfare program encourages parents to make work a higher priority than their children. Even though we know society itself ends up paying the price for the lack of family care for children and adolescents, there is staunch opposition to financial support for mothers who want to stay home and tend to their own.

Restructured welfare catches mothers in a difficult bind. Issues surrounding care for children in low-income families have not been examined closely enough in studies of welfare restructuring, on which policy makers now rely.

Oregon's legislature has set a goal to reduce poverty as part of the public policy effort to strengthen the state's economy. And yet, over the past ten years, policy changes and tax relief have aided primarily middle-class and wealthy families. Even though a viable service/clerical workforce is essential for a strong economy, the most pressing needs of low-wage workers are too often overlooked or disregarded.

Only improved pay and working conditions will overcome poverty. At the same time, it's important to recognize that some Oregonians are in situations that prevent them from working, often only temporarily, and these families need the supports offered by public assistance.

The gap between the wealthiest and the poorest sectors in Oregon and nationwide continues to grow. Poverty rates in Oregon still are as high as 20 percent for children. A serious wage disparity between men and women and between whites and people of color persists.

There is little recognition of the importance of work and care in the home, most often done by women. And many public policy/economic development programs pay scant attention to rural areas. It is critical to consider the needs of Oregon's poor families outside Portland and the Willamette Valley regions. But even living in the valley does not protect workers during economic downturns.

To help all Oregon families thrive, we must guarantee a standard for well-being. When heads of households who are unable to work are penalized for failing to meet work requirements, or when they are inadvertently punished for exceeding income levels for safetynet programs and lose essential aids, entire families feel the negative results.

#### The Effects of Welfare Restructuring on Children

In a recent report,\* the Children's Defense Fund reviewed welfare-to-work data from

\*S Arloc, "How Children Fare in Welfare Experiments Appears to Hinge on Income," Children's Defense Fund, 2001, p. 3. several programs in order to look more closely at the effects of welfare restructuring policies on children. The most significant findings indicate that child well-being is strongly associated with programs

promoting increases in family income. Wellbeing is adversely affected by programs that result in losses in family income:

"The well-being of children was at the heart of concerns raised by both backers and critics

of the 1996 national welfare overhaul. Yet, until recently little has been known about how children fare when welfare policies shift. Research cannot yet isolate the reasons for the success of the income-lifting programs."

The lack of good measures of children's wellbeing makes it difficult to address the needs of children in families that are poor. The authors of the report maintain: "Rather than asking, 'Is welfare reform working?' policy makers should ask which policy changes are helping children and which are not working." If the goal is to end poverty, support must include more than the mandate that heads of households find jobs.

#### Recommendations

#### **Promote Living-wage Jobs**

The well-being of our respondents was profoundly linked to the wages they earned. Respondents described the stress of managing on too little money, the anxiety of never being able to get ahead, and the sadness of being unable to meet the basic needs of their children.

Too few of those employed earn decent wages, a problem that cannot be solved without policies that support the development of higher-wage jobs and meaningful job ladders in the low-wage labor force. Additionally, the minimum wage should be sufficient to ensure that fulltime employment brings a family's income above the poverty line.

#### Strengthen the Safety Net

More than 200 respondents voiced concern about program eligibility, specifically the limits for safety-net programs on which they depend to stay afloat. Many asked for a system in which benefits decrease more gradually when people are working, instead of an abrupt loss of Food Stamps, childcare subsidies, or the Oregon Health Plan.

Families doing what they can to gain ground should not suffer the loss of the very benefits that could help them make positive strides.

State tax policy should be changed to provide *refundable* state EITC and childcare subsidies,

so that the poorest residents of the state benefit along with those with higher incomes.

The state should increase and target outreach efforts so that low-income families with and without an employed breadwinner understand and can access public assistance programs for which they are eligible.

### Offer More Childcare Options

Family well-being depends partly on the quality of care for children. Yet more than one-third of our sample reported problems with childcare, most commonly problems with cost, accessibility and quality. More than half of the respondents with children under the age of six reported problems with childcare. Even those who said they were satisfied with their childcare faced cumbersome and precarious logistical arrangements.

Our respondents called for more and varied childcare options to meet the diverse needs of poor families, including

- expanded eligibility for subsidized childcare
- increased funding for childcare, to broaden support for families and improve working conditions for providers
- support for childcare resources outside an eight -to-five work schedule
- benefits to mothers who require maternity and postpartum leave from workplaces that lack such insurance
- allowance for parental choice so mothers who want to can remain in the home as primary care provider for infants and very young children.

The above suggestions are all crucial elements in the argument to end the arbitrary five-year time limit on welfare. Many continue to need to care for family members, or struggle with health or other problems.

#### **Create Affordable Housing**

Only with strong policies regarding affordable housing will families overcome hardship.

Thirty-eight percent of our respondents reported moving or changing residences within the previous eighteen months, signifying a degree of instability around housing that's a major impediment to family well-being.

At the same time, one-third of our respondents received rental subsidies, obtained low-income house loans, or lived rent-free, which gave them opportunities to establish stable homes.

These programs should be expanded so that people like Sue Jackson, a Food Stamp leaver, can create suitable living conditions. Jackson, who works fulltime and makes \$8.65 per hour, was able to purchase a three-bedroom house for herself and her two daughters because she found a loan through a federal program. Like many of the people we spoke to, Jackson noted that housing subsidies make economic survival possible.

#### Make Health Care Available to All

Oregon's official long-range planning goal is that 96 percent of Oregonians will have health insurance coverage by 2010. If this goal is to be met, the Oregon Health Plan must be expanded, and income levels that disqualify low-wage workers must be reexamined. To ensure that Oregon meets this goal federal dollars for Medicaid and other health insurance programs for poor families must be increased.

However, today's shrinking state budget is leading to proposals to reduce coverage, reductions that most directly affect poor families. Many of the families to whom we spoke earned barely over the level to remain eligible for the Oregon Health Plan, yet they could not afford other insurance. When health benefits are offered through their workplaces, the premiums are often unmanageable.

Lucy Anderson is a case in point. When she took on a short-term, part-time job to get out of debt, she became ineligible for the Oregon Health Plan. Anderson couldn't afford private insurance and, because she could no longer pay for the medications she needs to maintain her health, she began rationing her pills and avoided seeing her physician. Because she made a few dollars over the limit—and only temporarily—Anderson's health was quickly in jeopardy.

Without the safeguard of insurance, low-income people have little choice but to push critical health issues aside, which can cause long-term and even more serious health problems.

Income eligibility for subsidized health care should be expanded to ensure that all families receive some health insurance coverage. Moreover, tax credits and other strategies should be employed to encourage more employers to provide affordable, high-quality insurance to employees and their families.

### **Encourage Education** and Training

Many respondents want increased access to educational opportunity, particularly to higher education that will open options for employment and enhance their family's financial stability. A smart poverty reduction approach to welfare restructuring would enable those in school to receive TANF, Food Stamps, OHP, and childcare. This assumption is supported by ample evidence—that education and training lead to better jobs and long-term employment.

An expansion of the federal twelve-month time limit for vocational education and training—along with a much broader definition of training that includes the attainment of "hard" skills—are needed to move workers to higherwage employment. Funding for training and education through the Workforce Investment Act should be increased. This kind of investment pays off in multiple ways for families and for the larger society.

#### **Support Program Flexibility**

States need a degree of flexibility to respond to the structural reasons for poverty that affect different groups, including women, families of color, legal immigrants, people with disabilities, and people in rural communities or communities without an adequate supply of jobs.

In Oregon, Hispanic respondents are more likely to have family incomes below the poverty line, compared to other respondents. If federal regulations prohibit the provision of TANF to legal immigrants who have lived in the United States less than five years, many children are adversely affected.

Moreover, as long as the wages of women, especially women of color, continue to be lower than those of men, and while women still bear disproportionate responsibility for caring for children, economic supports for families headed by women will be necessary to foster family and child well-being.

Furthermore, families in some rural areas have neither the job opportunities nor many of the human and educational services available to those who live in many urban areas. Yet they are subject to the same rules and regulations concerning employment and employmentrelated activities, often subjecting them to extreme hardship.

One size does not fit all, and policies that fail to take into account the particular needs of these different populations are both unfair and likely to be ineffective.

#### **Respond To Client Needs**

When people receiving assistance are treated with respect, and when their situations are assessed in a timely and careful manner, they are more likely to be helped out of poverty. Many public welfare workers put in great effort to improve the lives of clients, but they are too often limited by budgetary restrictions and problematic rules in doing quality work.

Workers are forced to carry high caseloads, leading to client stereotyping. This can mean they view their clients as poor welfare recipients, rather than as individuals.

Our respondents had many suggestions dealing with AFS policies and procedures. Above all, they wanted to be treated with respect and dignity.

In fact, despite suffering hardship, some of those we interviewed were glad to be off assistance—not because they didn't need it, but because they no longer had to endure "hassles" and "put downs." Many were greatly relieved at being released from "the system."

Gloria Mason, for one, said she was glad to be off welfare, where she felt disrespected. "They treat you like you're always trying to get one over them," she recalled. "They make you so frustrated sometimes that you don't ever want to deal with them."

A large proportion of respondents clearly indicated a need for welfare agency policy changes. Suggestions included improving caseworker attitudes and decreasing the climate of shame. Many hoped for more individualized attention, while others wanted more skilled caseworkers and more careful record keeping.

#### An End to Poverty?

Ending poverty requires workforce development, including the creation of jobs that pay enough to keep families from a daunting state of economic hardship. Changes in tax laws and a host of other policies that are outside the purview of TANF reauthorization are also necessary. Furthermore, it is necessary to create a coordinated anti-poverty effort at both the state and federal levels.

When state agencies become fragmented over responsibilities in regard to welfare, poor women and men fall through bureaucratic cracks. The goal of ending poverty requires that agencies work together in clearly delineated and complimentary roles and that states receive sufficient flexibility and resources to address the causes and solutions to poverty faced by their residents.

In reforming welfare, lawmakers now face a number of challenges:

- how to create a system that encourages work with decent wages and hope for long-term stability
- how to maintain a safety net for those for whom employment is not a realistic longterm option
- how to provide services that actually help people deal with barriers to work and economic well-being
- how to support unpaid but socially necessary family care work
- and how to pursue economic and labor force policies that reduce economic polarization, poverty, and social inequalities.

Across the nation, anti-poverty advocates, researchers, and low-income people, such as those who participated in our study, are urging lawmakers to remedy problems that exist in the current welfare policies, and to create a system that not only makes work pay but recognizes the value of the unpaid work of caring for family members in the home.

The clearest result of our two-year study of Oregon families is that there is still much work to be done. And that work requires more than "tinkering," a well-drawn plan that encompasses stronger efforts for poverty reduction.

Extrapolating from Oregon low-income families, it's obvious that a national, unified effort is necessary to help our country's disadvantaged families.

This is a historical moment when security is at the top of our national agenda. Real national security depends on enhancing the economic security of all of America's families and individuals. Yet, there is a national crisis playing out in far too many family homes, as hunger, despair, and financial anxiety take their tolls. It is time to stop using "welfare reform" as a false proxy for much needed economic reforms that are critical to reversing troubling social and economic ills that run deep in U.S. society.

We can reverse the economic and political disenfranchisement that is harmful to so many with policies that are fair, affordable, and that value both paid work and the necessary work of caring for and sustaining families.

#### Bibliography

- Acker, Joan, and Morgen, Sandra. 2001. *Oregon Families Who Left Temporary Assistance to Needy Families (TANF) or Food Stamps: In-Depth Interview Themes and Family Profiles*. Volume I and II. Eugene, OR: Center for the Study of Women in Society, University of Oregon.
- Acs, Gregory, and Loprest, Pamela. 2001. *Initial Synthesis of the Findings from ASPE's "Leavers" Grants*. Washington, DC: The Urban Institute.
- Adult and Family Services Division. Branch and Service Delivery Area Data (November 2000-December 2001). Adult and Family Services Division, Oregon Department of Human Services. www.afs.hr.state.or.us/papage.html
- Boushey, Heather et al. 2001. *Hardships in America: The Real Story of Working Families*. Washington, DC: Economic Policy Institute.
- Devere, Christine. 2001. Welfare Reform Research: What Do We Know About Those Who Leave Welfare? Washington, DC: Domestic Social Policy Division, Library of Congress.
- Economic Research Service, 2001. "Food Security in the United States." U.S. Department of Agriculture. Available online at: http://www. ers.usda.gov/briefing/foodsecurity/data/
- Harwood, Joe. "Forecast 2002." *The Register-Guard* (Eugene, OR): February 3, 2002.
- Institute for Women's Policy Research. 2001. Working
  First But Working Poor: The Need for Education and
  Training Following Welfare Reform. Washington,
  DC: Institute for Women's Policy Research.
- Keister, Lisa. 2000. Wealth in America. Cambridge: Cambridge University Press.
- Leachman, Michael. 2001. *Hunger in Oregon*. Silverton, OR: Oregon Center for Public Policy.
- Leachman, Michael et al. 2002. *Improving the TANF Program for Legal Immigrants: Recommendations based on the Oregon Experience*. Silverton, OR: Oregon Center for Public Policy.

- Leachman, Michael et al. 2001. What Color is Your Paycheck? Disparities in Annual Pay Between White and Minority Workers Living in Multnomah County. Silverton, OR: Oregon Center for Public Policy.
- Leachman, Michael, and Sheketoff Charles. 2000.

  Helping Rural Oregonians Avoid Hunger. Silverton,
  OR: Oregon Center for Public Policy.
- Lower-Basch, Elizabeth. 2000. "Leavers" and Diversion Studies: Preliminary Analysis of Racial Differences in Caseload Trends and Leaver Outcomes. Office of the Assistant Secretary for Planning and Evaluation, U.S. Department of Health and Human Services. Washington, DC.
- McGlade, Michael, and Dahlstrom, Marie. 2001. Salir Adelante: A Needs Assessment of the Hispanic Community in Multnomah County. Portland, OR: Latino Network.
- National Campaign for Jobs and Income Support. 2001. A Recession Without a Safety Net: Immediate Relief for Low-Income Families, Unemployment Insurance Reforms Key Elements of Economic Stimulus Bill. Washington, DC: National Campaign for Jobs and Income Support.
- National Campaign for Jobs and Income Support. 2001. Leaving Welfare, Left Behind: Employment Status, Income, and Well-Being of Former TANF Clients. Washington, DC: National Campaign for Jobs and Income Support.
- Northwest Policy Center 2001. Searching for Work that Pays, 2001. Seattle: Northwest Policy Center, Northwest Federation of Community Organizations, and Oregon Action.
- Office of the Assistant Secretary for Planning and Evaluation. 1999. 1999 Federal Poverty Guidelines for the 48 Contiguous States and the District of Columbia. U.S. Department of Health and Human Services. Washington, DC. http://aspe.os.dhhs.gov/poverty/99poverty.htm
- Oregon Department of Human Services. "Quarterly Performance Updates," March 2000-March 2001. Adult and Family Services Division, Oregon Department of Human Resources.

- Oregon Food Bank. 2000. *Profiles of Poverty and Hunger in Oregon* 2000. Portland, OR: Oregon Food Bank.
- Oregon Labor Market Information System. 2001. Oregon Unemployment Rates. Oregon Labor Market Information System, Oregon Employment Department. www.qualityinfo.org/ olmisj/OlmisZine
- Oregon Progress Board. 2001. Achieving the Oregon Shines Vision: The 2001 Benchmark Performance Report. Salem, OR: Oregon Progress Board.
- Sherman, Arloc. 2001. *How Children Fare in Welfare Experiments Appears to Hinge on Income*. Washington, DC: Children's Defense Fund.
- Thompson, Jeff. 2001. *Clearing the Air on Tax Day: Assessing the Tax Burden in Oregon*. Silverton, OR:
  Oregon Center for Public Policy.
- Thompson, Jeff. 2001. What's So Scary About the Recession? A Long-Term View of the State of Working Oregon. Silverton, OR: Oregon Public Policy Center.
- Thompson, Jeff, and Leachman, Michael. 2000.

  Prosperity in Perspective: The State of Working

  Oregon. Silverton, OR: Oregon Center for Public Policy.
- U.S. Census Bureau. 2001. Census 2000, Demographic Profile of Oregon.
- U.S. Census Bureau. 2001. Census 2000, Supplementary Survey Population and Housing Profile; Oregon.
- U.S. Census Bureau. 2001. Census 2000, Supplementary Survey for Selected Economic Characteristics.
- U.S. Census Bureau. 2000. "Labor Force Participation Rates by Marital Status, Sex, and Age." Statistical Abstract of the United States, U.S. Census Bureau. Washington, DC. www.census.gov/prod/ 2001pubs/statab.sec13.pdf
- Weigt, Jill. 2001. "The Process of Combining Motherhood and Paid Work after Welfare Reform." Presented at the annual meeting of the Pacific Sociological Association, San Francisco, CA.